

Fiscal Year 2018-2019

Adopted Budget





Adopted Budget Fiscal Year 2018-2019

City Council

Steve G. Dallas, Mayor

Carrie Theis, Mayor Pro Tempore
Carolyn Hardy, Councilmember
Jan Reimers, Councilmember
Bobby Richards, Councilmember

Chip Rerig, City Administrator



Table of Contents

l.	Introduction	. 7
	Transmittal Letter	9
	Budget Summary	. 17
	Revenues	
	Expenditures	
	Organizational Chart	
	Authorized Positions	
II.	City Departments	33
	City Council	34
	City Attorney	37
	Administration	38
	Marketing and Economic Development	44
	Community Planning and Building	
	Library and Community Activities	
	Public Safety	
	Public Works	62
III.	Capital Improvement Plan	67
	Projects by Year	
	Project Detail	
IV.	Debt Service	92
V.	Appropriations Limit (Gann)	. 93
VI.	Financial Policies	95



INTRODUCTION



TRANSMITTAL LETTER

June 1, 2018

To the Honorable Mayor and City Council 2018-2019 Proposed Operating Budget and CIP

Mayor and Council Members,

The Recommended Fiscal Year 2018-2019 ("FY 18-19)") Operating Budget, inclusive of the capital improvement plan, is submitted for your review and consideration.

The Proposed Budget is balanced by the use of \$22.7 million in anticipated new revenues and \$2.7 million in fund balance to meet projected expenditures of \$25.5 million.

The Proposed Budget is balanced, which means that the City's source of funding ("sources") equals its projected spending ("uses"). In an ideal budget scenario, expected revenues outpace planned expenditures, or, at a minimum, are equal to expenses. When this situation does not occur, options include using savings from prior years and/or curtailing expenditures. While expenditures were contained when possible, this budget utilizes prior years' savings (fund balance) in order to meet increased expenditures and to tackle a robust capital improvement plan that includes upgrading the Police Department to respond to public safety needs while simultaneously addressing deferred maintenance and other building issues related to an aging facility.

The Operating Budget anticipates \$22.7 million in new revenues primarily consisting of property tax, sales and use tax including Measure D, and transient occupancy tax as well as \$2.7 million in other financing sources to meet projected expenditures of \$25.5 million. This budget does not rely on the use of fund balance from any restricted fund or from reserves. Rather, it mostly relies on the use of fund balance within the General Fund with additional funding from the "carry over" of capital project funds for projects not completed in FY 17-18 and the use of Vehicle and Equipment Fund to purchase needed vehicles, public safety equipment and facility-related equipment.

Table 1: Budget Summary at a Glance

Anticipated 18-19 Revenue	\$22,744,500
Use of Prior Years' Fund Balance	\$2,722,610
Total Sources	\$25,467,110
Operating Budget (City Department/Services)	\$20,108,090
Operating Budget (Debt)	\$1,237,980
Capital Improvement Plan	\$4,121,040
Total Uses	\$25,467,110
Auhorized Positions/ FTE (Full-time Equivalent)	93.14

TRANSMITTAL LETTER

General Fund

Most of the City's financial activity occurs within the General Fund, which is where the majority of the City's services and functions reside. The major revenue sources associated with the General Fund include property tax, the City's share of the statewide sales and use tax, charges for services and intergovernmental revenue. These revenues are considered to be general in nature, meaning there are no legal or policy-related restriction on their use and they can be used at the discretion of Council for funding various City programs, projects and services. Transient occupancy tax, or hotel tax, is intended to fund community, cultural and recreational activities, park improvements and other General fund activities. Local policy requires that the hotel tax be tracked within its own fund, the Hostelry Fund; however, its intended use is broad and these revenues are transferred to the General Fund and used toward General Fund expenditures. Similarly, for public transparency and reporting, Measure D only has its own fund. However, Measure D is a general sales tax, meaning that is may be used for a multitude of purposes at the discretion of Council. It is therefore shown as part of the General Fund revenue sources and it can be used for General Fund purposes, for debt payment, and for capital projects at the discretion of Council.

General Fund Revenues and Assumptions

The City's top three revenue sources of property taxes, sales and use taxes and transient occupancy taxes make up \$18.2 million, or 80%, of projected FY 18-19 revenue.

Table 2: Major Revenue Sources at a Glance

Revenue	FY 16-17 Actual	FY 17-18 Amended Budget	FY 17-18 Estimated Actual	FY 18-19 Recommended Budget
Property Taxes (Secured)	\$5,362,994	\$5,687,603	\$5,612,580	\$5,893,210
Sales and Use Tax- Bradley Burns	\$2,628,647	\$2,360,052	\$2,476,356	\$2,550,650
Sales and Use Tax- Measure D	\$2,745,154	\$2,843,414	\$2,878,513	\$2,964,870
Transient Occupancy ("Hotel") Tax	\$6,060,211	\$6,212,508	\$6,164,000	\$6,350,000

Assumptions about the major revenue sources are described in detail below.

Property Tax

Property tax is imposed on land and permanently attached improvements such as buildings (real property) and tangible personal property (movable property) based upon the property value of the land, building or other personal property. The State has capped the real property tax at 1% of the property's assessed value plus any rates imposed to fund indebtedness by the voters.

Property taxes include secured tax, unsecured tax, unitary tax and property transfer taxes. The revenues grouped under property tax are budgeted at \$6.4 million, which primarily includes secured property tax at \$5.9 million. The FY 2018-2019 secured property tax budget represents a 5% increase over the FY 18-19 Estimated Actual. Historically, the City has averaged a 5.05% increase in secured property taxes over the last ten years as illustrated in the chart below.



Chart 1: City's Secured Property Tax Vales- 10 Year Trend

Fiscal Year	Tota	al	Percent Change
07/08	\$	3,494,908	
08/09	\$	3,760,890	8%
09/10	\$	3,869,050	3%
10/11	\$	3,824,941	-1%
11/12	\$	4,264,610	11%
12/13	\$	4,215,825	-1%
13/14	\$	4,464,090	6%
14/15	\$	4,671,857	5%
15/16	\$	5,087,002	9%
16/17	\$	5,362,994	5%
17/18 Estimate	\$	5,612,580	5%
18/19 Budget	\$	5,893,210	5%

In addition to the City's historical performance, the California Department of Finance reported in its *April 2018 Finance Bulletin* that sales of existing single-family detached homes in February were up 5.4% from last year and the statewide median home price was up 8.8% from the prior year. The California Association of Realtors also reported on April 17, 2018 that the median sales price of existing single-family homes for the Monterey region increased 5.9% from the previous month and 11.1% over the prior year. The FY 18-19 revenue projection assumes the real estate market remains on

track with statewide and local trends and that the City's limited housing stock and high demand for housing, driven in part by its close proximity to the Bay Area where six of the nine Bay area counties reported annual sales increases, will allow the projection to be met.

Sales and Use Tax

Sales tax is imposed on retailers for selling tangible personal property within the State while a use tax is imposed on the use of a product purchased out-of-state and delivered for use in California. The sales tax rate within the City is currently 8.75%, which includes 1% for the local Measure D sales tax.

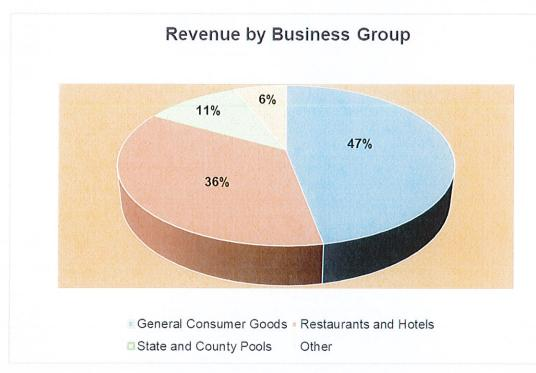
The April 2018 California Forecast: Sales Tax Trends and Economy Drivers produced by HdL Companies notes that statewide sales for general consumer goods increased by 1% in 2017-2018 and is projected to have incremental growth of .5% in 2018-2019.

TRANSMITTAL LETTER

While traditional departments are expected to experience a decline, niche retailer expansion is anticipated for the upcoming year. Part of the decline is attributed to online sales, which accounted for

Chart 2: Sales Tax Revenue by Group

4% of consumer goods taxes in 2000 and now makes up 16% of activity. The City does receive some revenue from online sales as part of the State and County Pool



allocation. This allocation is expected to be 5.3% FY in 18-19. Restaurant sales grow by 4.4% in FY 17-18 and are on track to sustain this performance with an anticipated increase of 3.8% in FY 18-19. This projection, while it is still below the average rate of growth experienced recent vears: indicates a move toward more а positive outlook. The

anticipated growth in these three categories is favorable for the City as these categories contribute significantly to the City's sales taxes. The chart below illustrates the revenue generated by business group for the most recent quarter data, which is October-December 2017.

The City anticipates strong performance in sales and use tax both at the statewide and local level and has budgeted a 3% increase over the FY 17-18 Estimated Actual for the Bradley-Burns (state) and Measure D (local) sales and use taxes respectively. Together, these revenues are projected to generate \$5.5 million in FY 18-19. The FY 17-18 Estimated Actual for Bradley Burns is projected to be \$116,000, or 5%, over the FY 17-18 Amended Budget. The FY 18-19 budget target assumes performance on par with this trend.

Measure D is expected to end about \$35,000, or 1%, over its Fiscal Year 17-18 projection. The FY 18-19 budget for Measure D is more aggressive and anticipates that marketing efforts by the Carmel Hospitality Improvement District, the anticipated Carmel Restaurant Improvement District and other marketing partners, augmented by local events such as the US Open, will increase overnight stays, dining and retail shopping by both residents and visitors to the Village.

Transient Occupancy Tax

Transient occupancy tax (TOT) is imposed on persons staying 30 days or less in a lodging such as a hotel, inn or motel. The City's current TOT rate is 10%. This revenue is also budgeted with a 3% increase over the FY 17-18 Estimated Actual and assumes increased overnight stays within the Village based on successful marketing efforts and local events like the US Open.

Other Revenues

Other General Fund revenues of franchise fees and charges for services are also budgeted to increase by 3% over the FY 17-18 Estimated Actual to reflect a cost-of-living adjustment. Other license, permits and fines revenues reflect the updated fee schedule adopted by Council on May 1, 2018, which also included several parking and vehicle fees and fines that have not been increased in quite some time. Together these sources, along with business license taxes, intergovernmental revenue and interest and investments contribute \$4.2 million in revenue.

General Fund Expenditures and Assumptions

The General Fund expenditures are often referred to as the operating portion of the budget as these expenses are associated with the cost of staff, services, and supplies necessary for various City departments or services to operate and deliver high quality services to the community. Together, the functions of Council, City Attorney, Administration, Citywide (non-departmental), Marketing and Economic Development, Community Activities, Library, Community Planning and Building, Public Safety (Ambulance, Fire and Police) and Public Works total \$20.1 million in FY 18-19.

Staffing, Salaries and Benefits

Over the course of the fiscal year, every department has been operating with a lean staff due to vacancies. This situation has allowed department directors to assess the current state of their respective departments and identify ways to achieve efficiencies in service delivery and operations. In an effort to align positions to better achieve the Council's goals, the budget authorizes 93.14 Full-time equivalent (FTE) positions. However, one position within the Library is unfunded, resulting in a funded FTE count of 92.14, which is on par with the 92.13 FTE authorized as part of the Adopted FY 17-18 Budget.

The ability to provide quality and responsive services is impacted by staffing so it is not surprising that the largest category of spending within the General Fund operating budget is salaries and benefits. These costs represent \$11.1 million, or 55%, of the operating budget. Proposed FY 18-19 salaries and benefits are increasing by \$327,000, or 3%, over the FY 17-18 Adopted Budget primarily due to scheduled pay increases per the City's memorandums of understanding with various bargaining groups, planned step and merit increases and other adjustments.

Another personnel-related expense within the operating budget is the City's pension liability with CalPERS, budgeted at nearly \$1.1 million in FY 18-19. The unfunded liability grew by \$232,000, or 28%, over the FY 17-18 Adopted Budget. The unfunded actuarial liability is proposed to increase to \$1,329,000, in FY 19-20, foreshadowing the challenge the City will have in balancing its budget in future years if pension-relate costs are not curtailed.

Services and Supplies

The City's liability insurance premiums for general liability and property insurance increase by \$227,000 and are budgeted at \$652,000 in FY 18-19. Increased payroll costs, as well as prior years' liability losses factor into the rates of the premiums. In addition, various increased costs of contractual services contribute to the growth in the FY 18-19 budget. Examples includes increased costs for elections administration, contractual fire service, public safety dispatch, janitorial services and water sampling and monitoring to meet State imposed mandates.

TRANSMITTAL LETTER

The budget also includes the cost for various new subscription services, licenses and maintenance agreements resulting from newly acquired vehicles and equipment, which are included in detail within the "City Departments" section of this book.

General Fund Balance and Reserve Assumptions

Currently, the General Fund Balance, which consists of savings from prior fiscal years, is \$4.4 million. FY 2017-2018 is preliminarily estimated to end positively with \$1.5 million in savings. Per the City's Municipal Code Section 3.06.040, the City is required to keep a Reserve of at least 10 percent of the General Fund budget in each fiscal year. The Reserve requirement for FY 18-19, based upon the FY 18-19 Recommended Operating Budget of \$20.1 million, is \$2 million. The FY 18-19 Budget anticipates using \$1.95 million in fund balance in order to balance, with the majority of the funding (\$1.9 million) allocated to the Police Department Renovation capital project.

Table 3: General Fund Balance

7/1/17 Balance	6/30/18 Estimated Balance	7/1/18 Estimated Balance	FY 18/19 Reserve Requirement	Amount Over (Under) Reserve Requirement
\$4.41 million	\$5.91 million	\$3.96 million	\$2.02 million	\$1.94 million

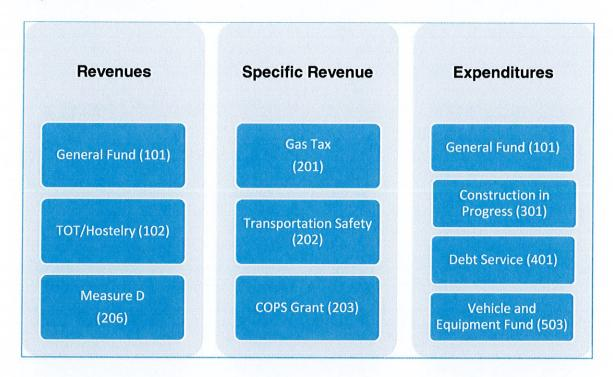
Funds and Transfers

The City uses a fund accounting structure, which is an accounting structure to record and track resources that are limited in use by law or governing agency. Most of the City's revenues and the expenditure budgets for City services and daily governmental operations are housed within the General Fund (Fund 101) and this is where the majority of the City's financial activity occurs. However, the City also receives revenues that are required to be tracked separately by either law or policy to allow for greater transparency, easier monitoring and/or to meet reporting requirements regarding the use of the funds. In order to track the revenues separately, the revenues are housed within a specific fund. Similarly, the City also uses a fund structure to track specific types of expenditures, such as debt service, capital projects and vehicle and equipment purchases. The chart below illustrates some of the City's fund structure. The first column shows the general revenues the City receives, followed by the restricted revenues, while the last column includes some of the major expenditure funds with activity budgeted for FY 18-19.

The FY 18-19 Budget includes a variety of transfers. A transfer is a mechanism to reallocate revenue to specific operating funds authorized for spending. For example, there are separate funds for the COPS grant, the Gas Tax, the Transportation Safety Fund (Measure X), Transient Occupancy Tax and Measure D. The COPS grant of \$100,000 is specifically to fund Police personnel and since the Police Department's budget is located within the General Fund, the COPS grant funds are received within the COPS Fund and then transferred into the General Fund to pay for Police staff.

Similarly, the City receives State funding from gasoline taxes of \$162,252 and local sales tax (Measure X) of \$175,480 that are restricted in their intended uses. Since the City plans to use these two revenues to pay for citywide paving, the revenue within these two funds is then transferred to the Capital Projects Fund, which is where the paving project related invoices will be paid from.

Chart 4: City Fund Structure



While the transient occupancy tax (TOT) is received in a separate fund, the entire FY 18-19 budgeted amount of \$6.35 million will be transferred to the General Fund to pay for Citywide services. For Fiscal Year 2018-2019, the City anticipates using its \$2.97 in Measure D revenue to pay for the pension obligation and Sunset Center bonds (\$1.2 million); to fund \$1.0 million in new capital projects and to pay for the majority of the operating grant to the Sunset Center for managing the Sunset Center and Forest Theater (\$755,560). This means that Measure D revenue is received within the Measure D Fund and then transferred to the Debt Service Fund, Capital Projects Fund and the General Fund, which is where the Sunset Center grant is housed. This funding strategy is in accordance with the ballot language to "maintain essential services including fire, ambulance and police response times; fund capital needs including streets, beach, parks, forest and trails; increase code compliance; maintain libraries, Sunset Center and other public facilities; address CalPERS pension liabilities and other debt; and provide other general City services."

Debt Service Expenditures

Debt service payments total \$1.2 million and include \$702,000 for the pension obligation bond, \$507,000 for the Sunset Center bond and \$29,000 for the City's share of the NGEN radio project implemented by the County to facilitate countywide communication among public safety agencies. Debt payments represent 5% of the FY 18-19 Proposed Budget.

Capital Expenditures

The FY 18-19 Proposed Capital Improvement Plan (capital outlay) totals \$4.1 million and consists of expenditures within the Construction in Progress and Vehicle and Equipment Funds. This represents an increase of \$800,000 over the FY 17-18 Adopted CIP budget of \$3.3 million.

TRANSMITTAL LETTER

As detailed within the "Capital Improvement Plan (CIP)" section of this document, the CIP includes funding to purchase vehicles and facility-related equipment, including a boiler, generator and stage rigging at the performance art center. Other capital projects pertaining to facilities includes heating upgrades at the two libraries and the Police Department Renovation and Expansion project. The CIP continues to fund street and sidewalk infrastructure as well as support restoration efforts at the North Dunes, along the Scenic Pathway and in the Mission Trail Nature Preserve.

A variety of revenues and financing sources will be used to fund the capital improvement plan, which will be transferred to the Construction in Progress and the Vehicle and Equipment Fund. For example, the City anticipates receiving funds from State gas taxes and vehicle licenses fees (\$162,000), its share of regional transportation funding (\$47,000) and local sales and use taxes known as Measure X or the Transportation Safety Fund (\$175,000). These revenues are proposed to be transferred to the CIP for paving and sidewalk projects. Anticipated FY 18-19 Measure D revenues of \$1.0 million are proposed for new capital projects pertaining to street paving, sidewalk repair, tree removal at the Mission Trail Nature Preserve, North Dunes habitat restoration, implementation of the ADA Transition Plan, initial funding to augment donations for the World War I Memorial and Tree Planting initiative. However, in addition to the new revenue sources, the use of fund balance is also required to fund capital projects. As previously referenced within this document, \$1.9 million of General Fund is planned for the Police Department Renovation project. The CIP will also use \$189,350 of Vehicle and Equipment Fund Balance and \$586,000 in Capital Projects Fund Balance for uncompleted FY 17-18 capital projects that will carry forward into the new fiscal year.

Conclusion and Acknowledgements

The FY 18-19 Proposed Operating Budget and CIP is balanced. The budget provides funding for quality services and a vibrant capital improvement plan that addresses a backlog of facility and infrastructure needs and protects the City's unique and sensitive habitats. Despite revenue increases projected at 3%, the proposed budget requires the use of \$2.7 million in prior years' fund balance in order to fund capital projects, to maintain services and to mitigate increased expenditures.

I thank staff for their awareness of the City's rising costs of providing services amidst its limited ability to generate revenue and putting together budgets that maintain core services, focus on public health and safety, and continue to provide programs and services that align with the ethos of the Village.

I also acknowledge the role of the City Council in setting policies and identifying priorities that helped shape this budget. I look forward to working collaboratively to adopt a balanced budget.

Respectfully submitted,

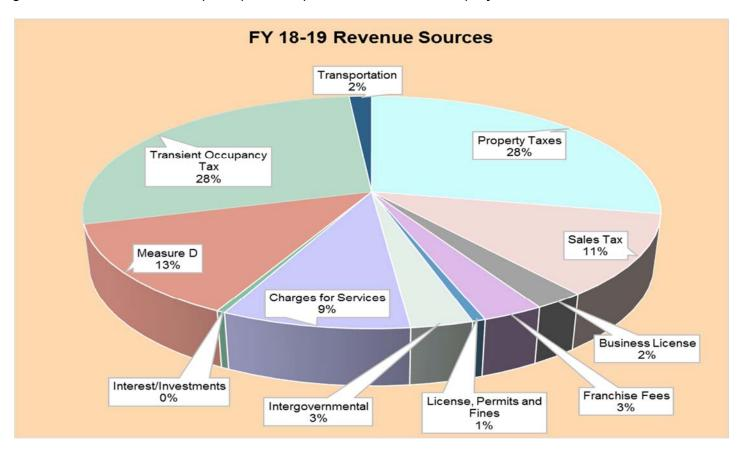
Chip Rerig City Administrator

BUDGET SUMMARY

This chart depicts the revenues, expenditures and transfers that constitute the FY 18-19 Proposed Budget. As shown in this chart, planned expenditures outpace anticipated revenues, thereby requiring the use of prior year's fund balance to balance the budget.

Account Type	Description	FY 18-19 Proposed Budget
REVENUE	Taxes	18,953,507
	Franchise Fees	667,173
	Licenses and Permits	112,000
	Fines and Forfeitures	30,000
	Rev from Other Gov Agencies	849,260
	Charges for Srvcs-Admin	55,115
	Charges for Srvcs-Pub Safety	581,790
	Charges for Srvcs-Planning	301,435
	Charges for Srvcs-Building	895,965
	Charges for Srvcs-Code Enforce	1,800
	Charges for Srvcs-PW/Forestry	43,640
	Charges for Srvcs-Com Actvties	160,875
	Interest & Investments	91,940
	Miscellaneous	-
	Other	-
	Transfers In	12,375,330
	TOTAL FOR REVENUE	35,119,830
EXPENSE	Salaries and Wages	8,335,573
	Employee Benefits	2,794,319
	Outside Services	5,921,639
	Supplies and Materials	386,435
	Repairs & Maintenance	176,380
	Employee Development	134,060
	Other Expenditures	187,684
	Non-Departmental	2,172,000
	Capital Outlay	4,121,040
	Debt Service	1,237,980
	Transfers Out	12,375,330
	TOTAL FOR EXPENSE	37,842,440
BALANCING		
	USE OF PRIOR YEARS' FUND BALANCE	2,722,610
	BALANCED	-

The chart, FY 18-19 *Revenue Sources*, depicts the City's major revenue sources. It consists of property taxes, transient occupancy tax, sales tax including Measure D, other General Fund revenues and State gas tax and local sales tax (transportation) for road rehabilitation projects. Revenues total \$22,744,500.



Source	Budget
Property Taxes	\$6,368,550
Sales Tax	\$2,550,650
Business License	\$548,000
Franchise Fees	\$667,175
License, Permits and Fines	\$142,000
Intergovernmental	\$682,965
Charges for Services	\$2,040,620
Interest/Investments	\$91,940
Measure D	\$2,964,870
Transient Occupancy Tax	\$6,350,000
Transportation	\$337,730
Total	\$22,744,500

Account	Description	2017-2018	2017-2018	2018-2019
		Adopted	Estimated Actual	Recommended
101	Taxes- General Fund			
00-31001	Property Taxes-Secured	5,587,603	5,612,580	5,893,210
00-31002	Property Taxes-Unsecured	206,816	194,009	203,710
00-31003	Property Tax-Unitary	112,187	64,688	67,920
00-31004	Property Transfer Tax	180,000	190,342	203,710
00-31006	Sales & Use Tax	2,360,052	2,476,356	2,550,650
00-31008	Public Safety Sales Tax-Police	5,589	4,525	4,593
00-31009	Public Safety Sales Tax-Fire	5,590	4,481	4,592
00-31010	Business License Tax	586,128	535,558	548,000
	Taxes Totals:	9,043,965	9,082,539	9,476,385

Account	Description	2017-2018	2017-2018	2018-2019
		Adopted	Estimated Actual	Recommended
101	Franchise Fees			
00-32001	Garbage Franchise	412,663	283,580	291,810
00-32002	Cable Franchise	172,553	170,664	175,785
00-32003	Gas & Electric Franchise	92,879	96,899	99,805
00-32004	Water Franchise	147,656	96,867	99,775
	Franchise Fees Totals:	825,751	648,010	667,175

Accou	unt Description	2017-2018	2017-2018	2018-2019
		Adopted	Estimated Actual	Recommended
101	Licenses and Permits			
00-33001	Parking Stall Use Permit	37,407	93,407	40,000
00-33002	Parking Permits	14,115	11,828	12,000
00-33003	Passenger Transport Permits	-	1,680	60,000
00-33020	Other License and Permits	19,139	-	-
	Licenses and Permits Totals:	70,661	106,915	112,000

Account	Description	2017-2018	2017-2018	2018-2019
		Adopted	Estimated Actual	Recommended
101	Fines and Forfeitures			
00-34001	Court Fines	8,255	16,000	30,000
00-34020	Other Fines & Forfeitures	43	50	-
Fines a	nd Forfeitures Totals:	8,298	16,050	30,000

Account	Description	2017-2018	2017-2018	2018-2019
		Adopted	Estimated Actual	Recommended
101	Rev from Other Gov Agencies			
00-35001	County CSA74	13,766	13,160	13,150
00-35004	POST Reimbursement	6,728	1,000	1,000
00-35005	Motor Vehicle In-Lieu	451,336	460,968	472,490
00-35007	HOPTR	17,561	14,084	14,435
00-35011	Grants	121,600	5,000	30,000
203-00-35011	COPS	116,600	116,083	100,000
00-35012	Transportation Funding-RSTIP - TAMC	-	55,875	42,705
Rev from	m Other Gov Agencies Totals:	727,591	666,170	673,780

Acco	unt Description	2017-2018	2017-2018	2018-2019
		Adopted	Estimated Actual	Recommended
101	Charges for Srvcs-Admin			
00-36101	Copy/Print/Mail/Recordings	-	79	-
00-36103	Bus License Administration Fee	-	27,314	28,000
00-36104	Bus License ADA-City Share	-	2,200	2,265
00-36105	Appeal Fees	-	6,850	6,150
00-36107	Returned Check Processing	-	25	-
00-36108	Admin Fees-TID/CHID	-	6,690	7,000
00-36109	Credit Card Processing Fee	-	9,585	9,500
00-36110	Business Lic Late Fee/Penalty	-	2,142	2,200
00-36120	Other Admin Revenue	16,884	2,730	-
	Charges for Srvcs-Admin Totals:	16,884	57,615	55,115

Account	Description	2017-2018	2017-2018	2018-2019
		Adopted	Estimated Actual	Recommended
101	Charges for Srvcs-PW/Forestry			
00-36605	Tree Removal-Private	21,891	42,409	43,640
Charq	ges for Srvcs-PW/Forestry Totals:	21,891	42,409	43,640

Account	Description	2017-2018	2017-2018	2018-2019
		Adopted	Estimated Actual	Recommended
101	Charges for Srvcs-Code Enforce			
00-36501	Code Enforcement Compliance	-		-
00-36520	Other Code Enforce Charges	-		-
00-36601	Landscape Pln Chck/Inspections	-		-
00-36602	Bench Program	-	1,818	1,800
Charge	s for Srvcs-Code Enforce Totals:	-	1,818	1,800

Acco	ount Description	2017-2018	2017-2018	2018-2019
		Adopted	Estimated Actual	Recommended
101	Charges for Srvcs-Pub Safety			
00-36201	Vehicle Impound	-	14,085	17,000
00-36204	False Alarms-Police	-	6,750	7,000
00-36205	Alarm Registration	-	9,560	9,850
00-36206	Fingerprinting Services	-	3,000	3,000
00-36207	Animal Impound/Transport	-	1,400	1,400
00-36208	Citation Sign Off	-	735	1,000
00-36209	Travel Letters	-	280	800
00-36211	Cost Recovery-DUI, Dist Peace	-	2,235	-
00-36212	Special Events	-	6,500	20,000
00-36214	Traffic Safety Citations	100,000	45,087	50,000
00-36216	Police Parking & Other Permits	-	11,880	12,175
00-36217	Other Police Services	29,736	3,325	3,500
00-36219	Fire Inspection/Reinspection	-	5,155	5,200
00-36226	Ambulance Services	650,000	570,450	450,865
	Charges for Srvcs-Pub Safety Totals:	779,736	680,442	581,790

Acco	unt Description	2017-2018	2017-2018	2018-2019
		Adopted	Estimated Actual	Recommended
101	Charges for Srvcs-Planning			
00-36301	Planning Permits	150,995	278,204	286,270
00-36304	Certificate of Compliance	-	4,824	4,965
00-36307	Encroachment Abatement	-	3,107	3,200
00-36309	Research	-	10,826	-
00-36311	Bus License Application Fee	17,788	6,800	7,000
00-36320	Other Planning Revenues	6,653	173	-
	Charges for Srvcs-Planning Totals:	175,436	303,934	301,435

Account	t Description	2017-2018	2017-2018	2018-2019
		Adopted	Estimated Actual	Recommended
101	Charges for Srvcs-Building			
00-36401	Building Permits	411,431	501,859	516,415
00-36402	Building Plan Check	-	333,306	300,000
00-36403	Inspections (any and all)	-	20,627	21,225
00-36404	Building Trade Permits	8,674	7,000	7,205
00-36405	Encroachment Permits	30,874	49,681	51,120
	Charges for Srvcs-Building Totals:	450,979	912,473	895,965

Account	Description	2017-2018	2017-2018	2018-2019
		Adopted	Estimated Actual	Recommended
101	Charges for Srvcs-Com Actvties			
00-36701	Special Event Permit	-	2,809	50,455
00-36702	Facility Rental	14,803	35,019	13,300
00-36703	Sound/Film Permit	-	487	2,500
00-36704	Beach Permit	-	7,743	17,220
00-36705	Devendorf Park Permit	-	-	-
00-36706	Event Equipment	-	-	-
00-36707	Event Parking	-	-	20,000
00-36708	Event Staff	-	-	-
00-36709	Sunset Ctr/Frst Thtr Misc Rev	-	-	-
00-36710	Homecrafter's Marketplace	-	39,571	17,400
00-36711	Recreation Programs	1,213	15,180	-
00-36720	Other Com Activities Rev	-	63,829	-
Charges f	or Srvcs-Com Actvties Totals:	16,016	164,638	120,875

Account	Description	2017-2018	2017-2018	2018-2019
		Adopted	Estimated Actual	Recommended
101	Interest & Investments			
00-37001	Interest & Investment Earnings	42,686	48,170	50,000
00-37002	Cell Tower Lease Agreements	-	31,352	41,940
00-37004	Parking Lot Fees	78,073	55,402	40,000
00-37020	Other Asset Revenue	37,148	-	-
	Interest & Investments Totals:	157,907	134,924	131,940

Account	Description	2017-2018	2017-2018	2018-2019
		Adopted	Estimated Actual	Recommended
101	Miscellaneous			
00-38001	Reimbursements	-	16,502	-
00-38004	Donations-general	-	453	-
00-38020	Other Miscellaneous	308,430	2,066	-
	Miscellaneous Totals:	308,430	19,021	-

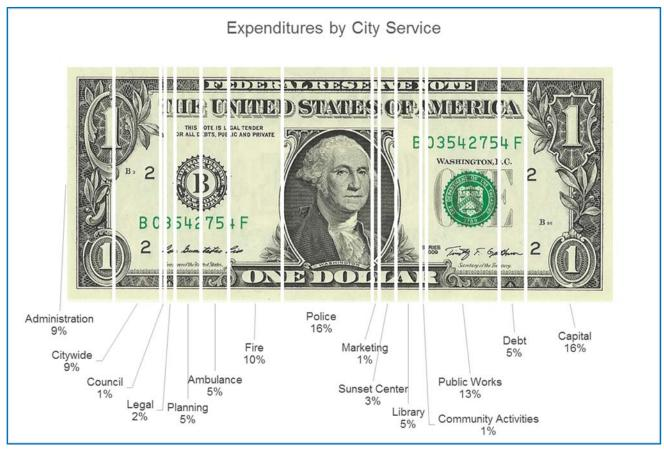
Account	Description	2017-2018	2017-2018	2018-2019
		Adopted	Estimated Actual	Recommended
	Other Taxes			
206-00-31007	Sales & Use Tax-Measure D	2,843,414	2,878,513	2,964,870
102-00-31005	Transient Occupancy Tax/ Hostelry	6,212,508	6,164,000	6,350,000
201-00-31011	State Gas Tax/ Highway Users Tax Account	112,150	109,230	98,450
201-00-31030	Senate Bil 1, Road Maintenance & Rehab Account	-	-	63,800
202-00-35012	Transportation Safety Fund (Measure X)	144,000	150,238	175,480
Taxes Totals:		9,312,072	9,301,981	9,652,600
Total Revenues		21,915,617	22,138,939	22,744,500

EXPENDITURES

The Recommended Fiscal Year 2018-2019 Budget totals \$25,467,110, which consists of the operating budget, debt service and capital outlays as shown in the table below.

Expense by Type	Budget
Capital Outlay	\$4,121,040
Debt Service	\$1,237,980
Operating	\$20,108,090
Total	\$25,467,110

The dollar bill shown below illustrates the percentage of the budget allocated to each of these City departments or functions. For example, the Police Department of \$4.2 million represents 16% of the total citywide budget of \$25.5 million. Public Safety, which consists of Ambulance, Fire and Police, is the largest category of expenditure by function, representing \$7.9 million, or 31%, of total citywide expenditures. Capital Outlay and Public Works are the next largest proportional expenses at 16% and 13% of the budget respectively. The budget for each function is listed on the next page.



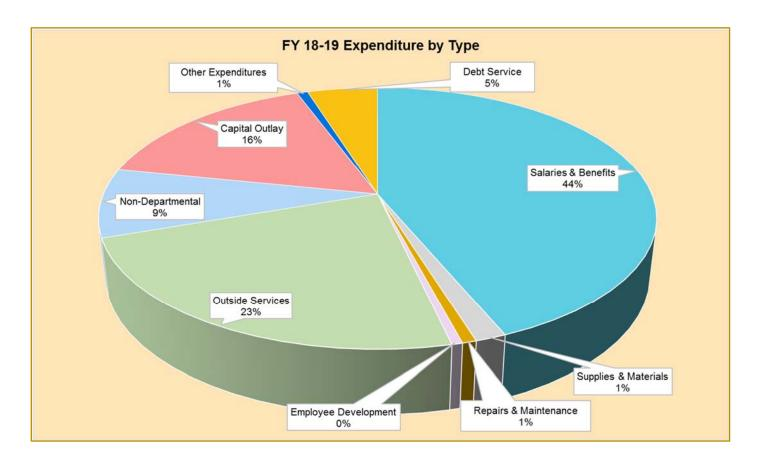
EXPENDITURES

Citywide Budget Details	Budget
Administration	\$2,235,800
Non-Departmental (Citywide)	\$2,172,000
City Council	\$216,105
City Attorney/Legal	\$460,000
Community Planning & Building	\$1,200,350
Ambulance	\$1,287,555
Fire	\$2,494,225
Police	\$4,154,760
Marketing & Promotions	\$333,995
Sunset Center (in Marketing)	\$770,000
Library	\$1,146,145
Community Activities	\$265,260
Public Works	\$3,371,895
General Fund Operating Budget	\$20,108,090
Debt	\$1,237,980
Capital Outlay	\$4,121,040
Total	\$25,467,110

Another way to look at adopted expenditures is by the category, or type, of expenditure, which is often referred to as the character of expenditure. The chart, FY 18-19 Expenditure by Type, depicts the details of the adopted spending by category. As indicated on this chart, the largest type of expenditure is related to personnel. Together, salaries and benefits account for \$11.1 million, or 44%, of the adopted expenditures budget. When the unfunded pension liability and retiree health care costs, which are housed within the Non-Departmental category, and employee development are added to salaries and benefits, the percentage of the budget associated with personnel-related costs increases to \$12.4 million, or 49% of the total budget. The next largest type of expenditure is outside services, which includes the use of specialized consultants and vendors in such areas as beach patrol services; elections processing; financial, legal and planning services; fire services, janitorial services; landscape services; public safety dispatching and jail bookings; tree planting, removal and watering services and ocean and stormwater sampling and monitoring to meet State requirements. Capital outlays, or capital projects and major vehicle and equipment purchases, make up \$4.1 million, or 16%, of expenditures while debt service payments for the bonds associated with the City's refinancing of pension debt, Sunset Center facility renovations and a countywide public safety radio project total \$1.2 million, or 5%, of the expenditure budget. The budget by expense type is listed on the next page for reference.

EXPENDITURES

Type of Expenditure	Budget					
Salaries & Benefits	\$11,129,892					
Outside Services	\$5,921,639					
Supplies & Materials	\$386,435					
Repairs & Maintenance	\$176,380					
Employee Development	\$134,060					
Other Expenditures	\$187,684					
Non-Departmental	\$2,172,000					
Capital Outlay	\$4,121,040					
Debt Service	\$1,237,980					
Total	\$25,467,110					

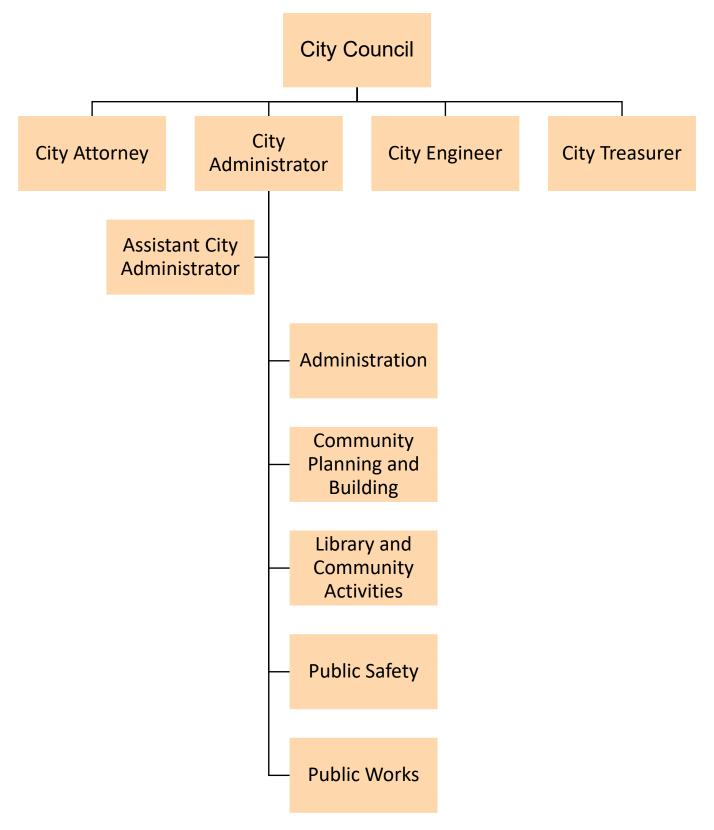


CITY POSITIONS



CITY OF CARMEL-BY-THE-SEA ORGANIZATIONAL CHART

City of Carmel-by-the-Sea Organizational Chart



CITY OF CARMEL-BY-THE-SEA AUTHORIZED POSITIONS

Title	FY 17/18	FY 18/19	FY 18/19
Tiue	Adopted	Adopted	Change
City Administrator	1.00	1.00	0.00
Assistant Administrator	1.00	1.00	0.00
City Clerk	1.00	1.00	0.00
Director of Budgets and Contracts	1.00	1.00	0.00
Finance Manager	1.00	1.00	0.00
Senior Human Resources Analyst	1.00	1.00	0.00
Information Services / Network Manager	1.00	1.00	0.00
Executive Assistant	1.00	0.00	(1.00)
Administrative Technician	0.00	1.00	1.00
Deputy City Clerk	1.00	0.00	(1.00)
Administrative Coordinator	1.00	0.00	(1.00)
Finance Specialist	1.00	1.00	0.00
Office Assistant	0.00	1.00	1.00
Retired Annuitant (960 hrs)	0.00	0.46	0.46
Hourly Office Assistant (400 hrs)	0.20	0.20	0.00
Administration Total	11.20	10.66	(0.54)
Paramedic/Firefighters	6.00	6.00	0.00
Ambulance Total	6.00	6.00	-
Councilmember	4.00	4.00	0.00
Mayor	1.00	1.00	0.00
City Council Total	5.00	5.00	-
Administrative Coordinator	1.00	1.00	0.00
Assistant Planner	1.00	1.00	0.00
Associate Planner	1.00	1.00	0.00
Building Inspector	1.00	1.00	0.00
Building Official	1.00	1.00	0.00
Code Compliance Officer	1.00	1.00	0.00
Permit Technician	1.00	1.00	0.00
Planning & Building Services Director	1.00	1.00	0.00
Senior Planner	1.00	1.00	0.00
Community Planning & Building Total	9.00	9.00	-
Community Services Assistant	1.43	1.00	(0.43)
Executive Assistant	0.00	0.50	0.50
Community Activities Total	1.43	1.50	0.07
Circulation Supervisor	1.00	1.00	0.00
Director of Library and Community Services	1.00	1.00	0.00
Librarian I (3 part-time positions)	1.10	1.10	0.00
Librarian I	0.00	1.00	1.00
Librarian II	2.00	2.00	0.00
Librarian II (Local History)	1.00	1.00	0.00
Library Assistant (full and part-time)	6.38	6.38	0.00
Executive Assistant	0.00	0.50	0.50
Office Assistant	0.30	0.00	(0.30)
Library Total	12.78	13.98	1.20
	-		

CITY OF CARMEL-BY-THE-SEA AUTHORIZED POSITIONS

T:410	FY 17/18	FY 18/19	FY 18/19		
Title	Adopted	Adopted	Change		
Community Services Officer	3.00	3.00	0.00		
Community Services Officer/Animal Control	1.00	1.00	0.00		
Corporal	2.00	2.00	0.00		
Hourly Police Officer (600 hours per year)	0.29	0.00	(0.29)		
Police Commander	1.00	1.00	0.00		
Police Officer	4.00	5.00	1.00		
Police Officer - Hourly (17 hours per week)	0.43	0.00	(0.43)		
Police Officer/Detective	1.00	1.00	0.00		
Police Officer/FTO	2.00	2.00 2.00			
Police Services Officer	6.00	6.00	0.00		
Police/Patrol Officer	1.00	1.00	0.00		
Public Safety Director	1.00	1.00	0.00		
Sergeant	3.00	2.00	(1.00)		
Office Assistant	0.00	1.00	1.00		
Police Total	25.72	26.00	0.28		
Administrative Coordinator	1.00	1.00	0.00		
Director of Public Works	1.00	1.00	0.00		
Environmental Compliance Manager	1.00	1.00	0.00		
Maintenance Worker	3.00	3.00	0.00		
Public Works Superintendent	1.00	1.00	0.00		
Senior Maintenance Worker	4.00	4.00	0.00		
Street Supervisor	1.00	1.00	0.00		
Public Works Total	12.00	12.00	0.00		
Building Maintenance Supervisor	1.00	1.00	0.00		
Maintenance Worker (Facilities)	0.00	1.00	1.00		
Project Manager	2.00	2.00	0.00		
Public Works Facilities Maintenance Total	3.00	4.00	1.00		
City Forester	1.00	1.00	0.00		
Assistant Forester	1.00	0.00	(1.00)		
Forest Care Worker (Temp)	1.00	(1.00)			
Senior Maintenance Worker	0.00	1.00 1			
Maintenance Worker/Gardener	1.00	1.00 1.00			
Tree Care Specialist	2.00	2.00	0.00		
Public Works Forest Parks & Beach Total	6.00	5.00	(1.00)		
Total Authorized Positions	92.13	93.14	1.010		
Total Foundard Bookking	00.40	00.44	0.04		
Total Funded Positions	92.13	92.14	0.01		



CITY DEPARTMENTS AND CITY SERVICES

CITY COUNCIL

Description

The City Council consists of the Mayor and four Councilmembers, elected at large by the citizens of Carmel-by-the-Sea on a non-partisan basis. The City Council is the policy making legislative body of the City. The Council adopts the annual budget, enacts ordinances, and approves major contracts, acquisitions and leases, as well as major purchases of equipment and services required by the City. The Council also appoints the City Administrator, Attorney, Engineer, and Treasurer.

With the advice and assistance of the City Administrator and City Attorney, the City Council reviews proposals to meet the community's needs, initiates action for new policies, and allocates resources.

Fiscal Year 2017-2018 Accomplishments

- Adopted ordinances to: (1) bring accessory dwelling unit regulations into compliance with State law while maximizing local authority; (2) regulate recreational cannabis within the City and (3) ban the use of plastic beverage straws and disposable "to go" utensils by restaurants and food vendors, serving as a leader on sustainability for the region.
- Continued to increase compliance with the City's short-term rental policy.
- Approved a Council Policy C17-04 "Council Recognition of Individuals, Organizations, and/or Events" that includes guidelines for "in memorium" recognitions and honoring former Mayors.
- Reached resolution with PG&E; executed long-term lease agreements for the management of the Forest Theater and Sunset Center and negotiated an agreement for legal services after completing a competitive process to retain a City Attorney.

Fiscal Year 2018-2019 Initiatives

- Adopt a balanced budget and provide oversight to ensure financial stability of the organization
- Continue to develop options to: (1) address CalPERS pension and other postemployment benefits liabilities; (2) promote local and regional water supply management and conservation; (3) review possible alternatives for the Beach Fire Pilot Program and (4) explore the curatorship and ground lease models for the use of the Flanders Mansion.
- Continue efforts toward developing a comprehensive strategic plan for the City that will include a mission statement and will assist as a framework for developing the calendar year 2019 work program, which identifies priorities and programs to accomplish in the upcoming year.

Budget Summary

- Members of the City Council represent the City on various outside agencies and the membership dues and fees (Regional Memberships) make up the majority of the Council budget at \$88,936. The cost of \$26,000 for the Monterey Regional Stormwater Management Program has been moved to the Public Works' Environmental Programs' Division budget. The dues and fees are included in detail on the next page.
- Community Promotions include the cost of providing mail delivery services to residents (\$60,900) and funding to five organizations (\$12,000 total) under the Council Discretionary Grants program, which total \$72,900. Detailed information is included on the next page.
- Training is budgeted at \$23,977 and includes the cost of Council attendance at the League of California Cities Annual Conference, Mayors and Councilmembers Executive Forum, and the Planning Commissioners Academy.
- The \$200 a month stipend associated with the City Engineer and the City Treasurer respectively, are now budgeted at \$4,800 within Council under Contract Services. These costs were previously budgeted under accounts for the City Engineer and City Treasurer respectively.

Service	ce Account			Account Description	FY 17-18		7-18 FY 17-18		FY 18-19		FY 19-20		
						Amended		d Estimated		Adopted Budget		Projected	
						Bu	dget	Ac	tual			Bu	ıdget
Council	101	110	00	41008	Salaries -Elected	\$	9,600	\$	9,600	\$	9,600	\$	9,600
Council	101	110	00	41104	Health Insurance	\$	35,858	\$	25,419	\$	12,821	\$	13,077
Council	101	110	00	41105	Social Security	\$	595	\$	414	\$	595	\$	607
Council	101	110	00	41106	Medicare	\$	139	\$	104	\$	139	\$	142
Council	101	110	00	41108	Worker's Comp	\$	894	\$	699	\$	1,492	\$	1,522
Salaries and Benefits Subtotal				\$	47,086	\$	36,236	\$	24,647	\$	24,948		
Council	101	110	00	42001	Contract Services	\$	-	\$	-	\$	4,800	\$	4,800
Council	101	110	00	42005	Community Promotions	\$	72,900	\$	71,116	\$	72,900	\$	69,900
Council	101	110	00	42007	Regional Memberships	\$	119,829	\$	116,233	\$	88,936	\$	90,715
Council	101	110	00	42101	Office Supplies	\$	850	\$	800	\$	845	\$	862
Council	101	110	00	42302	Conferences & Meetings	\$	28,000	\$	27,214	\$	23,977	\$	19,227
Services	Services and Supplies Subtotal			\$	221,579	\$	215,363	\$	191,458	\$	185,504		
Total						\$	268,665	\$	251,599	\$	216,105	\$	210,452

CITY COUNCIL

Communi	ity Pı	omo	tions	Detail	Description	FY 18-19 Adopted Budget	
Council	101	110	00	42005	Grant- Carmel Heritage Society	\$	1,000
Council	101	110	00	42005	Grant-Carmel High School	\$	3,000
Council	101	110	00	42005	Grant-Carmel Youth Center	\$	3,000
Council	101	110	00	42005	Grant-Community Human Services	\$	2,000
Council	101	110	00	42005	Grant- MEarth	\$	3,000
Council	101	110	00	42005	Home mail delivery service	\$	60,900
Total						\$	72,900

Regional	Men	nber	ship	Detail	Description	FY 18-19 Adopted Budget	
Council	101	110	00	42007	MBUAPCA (Air Pollution)	\$	1,652
Council	101	110	00	42007	MPRWA (Water)	\$	18,850
Council	101	110	00	42007	AMBAG (Planning/Land Use)	\$	3,797
Council	101	110	00	42007	TAMC Pavement Management	\$	10,000
Council	101	110	00	42007	Montery County Mayors	\$	1,100
Council	101	110	00	42007	Community Human Services	\$	15,000
Council	101	110	00	42007	FORA (Fort Ord)	\$	14,000
Council	101	110	00	42007	TAMC (Transportation	\$	1,265
Council	101	110	00	42007	Carmel Chamber Commerce	\$	435
Council	101	110	00	42007	LAFCo (land use)	\$	19,500
Council	101	110	00	42007	League of CA Cities	\$	2,537
Council	101	110	00	42007	Monterey County Business Council	\$	500
Council	101	110	00	42007	CA Coastal Trail Association	\$	300
Total						\$	88,936

CITY ATTORNEY

Description

The City Attorney is appointed by the City Council. The City Attorney legally represents the City and provides legal advice and/or training to the City Council, City Administrator, boards, commissions, and operating departments; investigates and resolves claims against the City; defends the City in litigation and administrative actions; initiates and prosecutes litigation on behalf of the City; and drafts and approves legal documents and reviewed agenda items.

Budget Summary

This budget includes funding of \$30,000 a month for general legal services provided by the contracted city attorney and \$100,000 for other specialized legal assistance as needed.

Service	Acco	ount			Account Description	An	17-18 nended idget	Es	timated	Ad		Pro	19-20 ojected dget
Attorney	101	112	00	41001	Salaries	\$	-	\$	31,500	\$	-	\$	-
Attorney	101	112	00	41105	Social Security	\$	-	\$	1,953	\$	-	\$	-
Attorney	101	112	00	41106	Medicare	\$	-	\$	457	\$	-	\$	-
Salaries and	Ber	efits	Sub	total		\$	-	\$	33,910	\$	-	\$	-
Attorney	101	121	00	42001	Contract Services	\$	530,000	\$	557,700	\$	460,000	\$	469,200
Services an	d Su	pplie	s Su	btotal		\$	530,000	\$	557,700	\$	460,000	\$	469,200
Total						\$	530,000	\$	591,610	\$	460,000	\$	469,200

ADMINISTRATION

Office of the City Administrator

Description

The City Administrator is appointed by the City Council and responsible for the enforcement of City laws and ordinances; ensuring that the orders of the City Council are executed; and for supporting Council, which includes the preparation of agendas and the maintenance of records.

This position is tasked with preparing and administering the annual budget; supervising and controlling expenditures; overseeing City purchases and advising the Council on the City's current and future financial needs. The role also assumes general supervision over all public buildings, public parks, and all other public property under the jurisdiction of the City Council.

The City Administrator provides leadership for the City's day-to-day operations and manages the personnel system. Specifically, the Administrator oversees the departments of Community Planning and Building, Library, Community Activities, Public Safety and Public Works as well as serves as the director of the centralized administrative functions of City Clerk, Finance, Human Resources and Information Technology. The Administrator also serves as the liaison to various entities that receive City funding and work, in tandem, to promote the economic and cultural vitality of the City through Marketing and Economic Development.

Fiscal Year 2017-2018 Accomplishments

- Ensured the execution of the Council work plan, key initiatives and capital projects that balance preservation of the community characteristics, quality, cost effectiveness and timeliness.
- Continued to ensure the timely hiring of staff and the ongoing cohesion of the executive team to accomplish organization-wide objectives; implement organizational assessment/restructure of administrative functions as needed and continue to rebuild the organization.
- Explored opportunities for revenue enhancements, regional collaboration and/or cost containment while ensuring the delivery of quality services and projects.

- Ensure the remaining current capital projects and new fiscal year 2018-2019 capital projects are executed in a quality manner, timely fashion, and completed on budget.
- Oversee the implementation of projects identified within the Council's annual work program.
- Continue to explore the feasibility of revenue and service delivery options to address the financial viability of the City in general and to address the CalPERS pension and other postemployment benefits liabilities in particular.

City Clerk

Description

The City Clerk provides timely and accessible service in response to all inquiries and requests for public information and records, and is responsible for the administration of elections, public records requests processing, records management, and the legislative process. Records the City's legislative history through approved minutes and maintaining City Ordinances and the Municipal Code; facilitates applications for appointments to boards and commissions and coordinates Statements of Economic Interest as well as campaign and other financial disclosure related filings.

Workload Indicators/Performance Measures

- Responded to and fulfilled 141 requests for public records.
- Compiled 27 agenda packets for a total of 444 documents managed.

Fiscal Year 2017-2018 Accomplishments

- Oversaw the implementation of a new agenda packet management system.
- Continued to enact the Records Management Program including identifying obsolete and redundant City records and organizing permanent and vital records.
- Oversaw the retrofit of the City Hall vault with new shelving and dehumidifier/temperature control.
- Issued a request for proposals for new City website and hosting services.

Fiscal Year 2018-2019 Initiatives

- Continue the implementation of records management systems.
- Continue strategic records management efforts throughout all City departments and work with departments to establish uniform filing schemes.
- Develop a disaster recovery plan for citywide records.
- Continue to deploy Agenda Management software in all Departments and Commissions.
- Facilitate the 2018 Municipal Election.
- Hold at least one community meeting for interested candidates for City office.

Finance

Description

Finance provides financial analysis, management and reporting through the development of the annual budget, ongoing financial monitoring and reporting of revenues and expenditures. Routine financial duties include issuing vendor payments, payroll, business license processing and the collection of the transient occupancy tax and the administration of pass through funding to the hospitality and tourism improvement districts. Provides treasury services and issues and manages debt.

ADMINISTRATION

Fiscal Year 2017-2018 Accomplishments

Developed a new general ledger structure and migrated to a new financial system.

Fiscal Year 2018-2019 Initiatives

Continue migration of business licenses, fixed assets and payroll to the new financial system.

Human Resources

Description

Human Resources recruits, develops, and works to retain a diverse, well-qualified workforce that reflects the high standards of the community, and leads the City departments in positive employee relations, talent management, succession planning, and employee engagement.

The purpose of Human Resources is to lead strategic planning to align employee skills, staffing, and productivity with City goals in order to deliver premier services to the community of Carmel-by-the-Sea and to City staff; to support City departments and employees in achieving their key goals and objectives; to provide a range of services to City employees, including new employee orientation, staffing and recruitment management, talent and skill development, performance assessment, and safety and wellness programs; and to deliver employee relations, compensation, job classification, risk management, and organization development services efficiently to City departments. Staff is responsible for the development of Memorandums of Understanding with the City's three bargaining units all subject to Council direction and approval.

Fiscal Year 2017-2018 Accomplishments

- Presented a comprehensive review of the CalPERS pension to Council.
- Filled critical City staff positions.

- Continue to fill existing and any new vacant positions with quality candidates in a timely manner; continue to work with the City Attorney to update the personnel and other sections of the City's Municipal Code consistent with federal and state laws and best practices.
- Continue to develop option to address the City's CalPERS pension and other postemployment benefits liabilities.

Information Technology

Description

The purpose of Information Technology (IT) is to provide innovative and secure technology solutions that support City departments in delivering quality services to the community. This includes providing a broad range of high-quality technology-related solutions to employees, departments, Council members, and the community; and to support and continuously improve essential technology infrastructure for enabling day-to-day operations of the City.

Workload Indicators / Performance Measures

- Responded to more than 900 IT help requests in fiscal year 2017-2018.
- Replaced or refurbished 30 workstations in fiscal year 2016-2017.

Fiscal Year 2017-2018 Accomplishments

- Replaced five phone systems with an integrated system.
- Implemented a trouble ticket system to allow tracking and faster response times.
- Implemented an auto-camera system for Council Chambers.
- Installed new network switches throughout the City.

Fiscal Year 2018-2019 Initiatives

Improve wireless connectivity for staff and guests.

ADMINISTRATION

Budget Summary

- Contract Services includes the cost for various professional assistance in delivering services such as IT technical assistance and video recording of various Council and Commission meetings; financial consulting to assist with the migration of payroll to the newly implemented financial system; and the administration of the election.
- Publications and subscriptions include the cost of various IT network and security subscription services, including licensing fees, and the annual costs of the financial systems. Some of these costs are new and other costs were previously budgeted under Contract Services or Equipment Maintenance in the past.
- The Training budget includes \$10,000 for citywide training as well as funding for specific conferences, dues for professional organizations and training for the Department staff within the Administration, Clerk, Finance, Human Resources and Information Technology divisions.
- The budget includes costs related to human resources such as recruiting, pre-employment background checks and employee programs such as flu clinics, benefit administration for the City's self-funded dental and vision benefit plan and employee recognition activities.
- Non-departmental, or citywide costs, include such items as the CalPERS pension unfunded liability; the City's contribution to health insurance costs for retirees; the City's insurance premium for general liability, property insurance and other policy premiums; the cost of citywide utilities; expenses for sewer and water assessments for City property and the cost to Monterey County for property tax administration. In addition to pension costs, the City's liability insurance premiums, which are based on a percentage of the City's payroll costs and prior year's exposure to liability claims, are on the rise in Fiscal Year 2018-2019.
- The City developed a new chart of accounts and migrated to a new financial system in January 2018. As part of this transition, several new accounts were created and some expenses were moved to other parts of the budget that made more operational sense. For example, County Property Tax Admin Fees is a new account while in the past this cost was grouped under contractual services within Administration and citywide mailing costs were moved to the Shipping/Postage/Freight account within Administration.

Service	Acco	unt			Account Description	Am	17-18 ended dget	Est	17-18 timated tual	18-19 pted Budget	Pr	19-20 ojected dget
citywide	101 1	113	00	42501	Liability Insurance Premium	\$	425,000	\$	382,125	\$ 652,045	\$	665,085.90
citywide	101 1	113	00	42502	OPEB Contributions	\$	60,000	\$	-	\$ -	\$	-
citywide	101 1	113	00	42503	PERS Unfunded Liability	\$	832,000	\$	832,000	\$ 1,064,162	\$	1,329,060
citywide	101 1	113	00	42504	Insurance Claims Paid	\$	22,000	\$	3,600	\$ 20,000	\$	20,400
citywide	101 1	113	00	42505	Utilites	\$	210,000	\$	223,475	\$ 226,655	\$	231,188
citywide	101 1	113	00	42506	Property Tax Assessments	\$	71,981	\$	68,233	\$ 74,500	\$	75,990
citywide	101 1	113	00	42508	Unemployment Costs	\$	20,000	\$	3,470	\$ -	\$	-
citywide	101 1	113	00	42509	Citywide Mailing costs	\$	11,515	\$	7,444	\$ -	\$	_
citywide	101 1	113	00	42510	Retiree Health Share	\$	-	\$	66,629	\$ 63,534	\$	64,805
citywide	101 1	113	00	42511	County Property Tax Admin Fees	\$	-	\$	-	\$ 71,104	\$	72,526
Total						\$	1,652,496	\$1	,586,976	\$ 2,172,000	\$	2,459,055

ADMINISTRATION

Service	Accoun	t		Account Description	FY	17-18		17-18		18-19		19-20
						ended	Est	timated	Add	opted Budget		•
					Bu	dget	Act	ual			Bu	dget
Admin	101 111	10-14	41001	Salaries	\$1	,245,831	\$1	,119,227	\$	1,233,481	\$	1,258,151
Admin	101 111	10-14	41001	Salaries- Part-time	\$	33,190	\$	23,697	\$	83,382	\$	85,050
Admin	101 111	10-14	41101	Retirement	\$	64,872	\$	43,841	\$	60,950	\$	62,169
Admin	101 111	10-14	41103	Deferred Compensation	\$	18,900	\$	34,004	\$	27,600	\$	28,152
Admin	101 111	10-14	41104	Health Insurance	\$	158,604	\$	109,888	\$	169,513	\$	172,903
Admin	101 111	10-14	41105	Social Security	\$	-	\$	-	\$	3,784	\$	3,860
Admin	101 111	10-14	41106	Medicare	\$	19,388	\$	13,237	\$	14,973	\$	15,272
Admin	101 111	10-14	41107	Life Insurance	\$	1,433	\$	1,248	\$	1,613	\$	1,645
Admin	101 111	10-14	41108	Workers Compensation	\$	121,803	\$	96,502	\$	45,542	\$	51,226
Admin	101 111	10-14	41109	Benefits-MOU Obligations	\$	4,035	\$	2,080	\$	9,360	\$	4,774
Salaries	and Be	nefits S	Subtotal	-	\$1	,668,056	\$1	,443,724	\$	1,650,198	\$	1,683,202
Admin	101 111	10-14	42001	Contract Services	\$	361,492	\$	340,175	\$	187,480	\$	191,230
HR	101 111	13	42002	Recruiting Services	\$	40,000	\$	37,117	\$	45,000	\$	45,900
Clerk	101 111	11	42006	Records Management	\$	25,000	\$	21,140	\$	8,652	\$	8,825
Clerk	101 111	11	42009	Advertising and Legal Notice	\$	25,000	\$	13,856	\$	17,000	\$	17,340
Admin	101 111	10-14	42015	Materials and Supplies	\$	36,000	\$	300	\$	6,500	\$	6,630
Admin	101 111	10-14	42101	Office Supplies	\$	18,000	\$	14,043	\$	2,500	\$	2,550
Admin	101 111	10-14	42102	Publications & Subscriptions	\$	1,000	\$	765	\$	91,565	\$	93,396
Finance	101 111	12	42003	Auditing Services	\$	64,100	\$	56,288	\$	50,000	\$	51,000
IT	101 111	14	42202	Equipment Maintenance	\$	13,600	\$	5,500	\$	8,500	\$	8,670
Admin	101 111	10-14	42301	Training & Education	\$	30,000	\$	27,315	\$	10,503	\$	10,713
Admin	101 111	10-14	42302	Conferences & Meetings	\$	-	\$	-	\$	11,575	\$	11,807
Admin	101 111	10-14	42304	Dues & Memberships	\$	5,000	\$	-	\$	2,150	\$	2,193
Admin	101 111	10-14	42305	Mileage Reimbursement	\$	-	\$	-	\$	146	\$	149
HR	101 111	13	42306	Employee Programs	\$	8,500	\$	6,530	\$	13,531	\$	13,802
Admin	101 111	10-14	42403	Printing	\$	17,500	\$	13,000	\$	15,000	\$	15,300
Admin	101 111	10-14	42404	Shipping/Postage/Freight	\$	-	\$	250	\$	10,500	\$	10,710
Finance	101 11	12	42406	Bank & Merchant Fees	\$	23,000	\$	11,202	\$	15,000	\$	15,300
П	101 11	14	42405	Telephone and Communications	\$	51,000	\$	48,697	\$	65,000	\$	66,300
IT	101 11	14	42407	Computer Non capital	\$	-	\$	-	\$	10,000	\$	10,200
HR	101 111	13	42410	Pre-employment	\$	4,000	\$	9,000	\$	15,000	\$	15,300
Services			Subtotal		\$	723,192	\$	605,178	\$	585,602	\$	597,314
Total					\$2	2,391,248		2,048,902	\$	2,235,800		2,280,516
						.,,= 10		.,		_,,,,,,,		_,,_,

MARKETING AND ECONOMIC DEVELOPMENT

Description

Two of the City's leading revenue sources are transient occupancy tax and sales and use tax. Recognizing the importance of these revenue streams, the City actively collaborates with, and funds, several organizations in an effort to increase the City's viability as a visitor destination. In particular, the City funds the Monterey County Convention and Visitors Bureau (MCCVB) to promote tourism to the region, including Carmel-by-the-Sea. In addition, the City provides funding for marketing efforts to Visit Carmel that include hosting the City's official travel website, developing targeted and seasonal marketing campaigns, and utilizing social media and other communication strategies to encourage visitors to stay overnight within the Village during mid-week and the non-peak season.

Through its partnership with the Sunset Cultural Center, Inc. (SCC), the City supports musical performances, lectures and other cultural activities that enhance the quality of life for residents and promote the City and the Monterey Peninsula as an artistic and cultural destination. Specifically, the City entered into a long-term lease agreement with the SCC in July 2017 for the management of the City's performing arts facility, the Sunset Community and Cultural Center. As part of the agreement, the City provides a grant of \$750,000 annually for the first three years of the agreement. The SCC also assumed the management of the Forest Theater, the City's outdoor amphitheater, and the City contributes \$20,000 annually to SCC for its management and operational oversight of the Theater.

The City also provides financial support to the Carmel Chamber of Commerce, which operates a visitor center in town, publishes a comprehensive visitor guide, and assists businesses. The Chamber also supports small businesses and provides services to assist its members, including listing businesses on the Chamber website, providing educational programs, conducting outreach with businesses via weekly business walks with City elected officials and staff and marketing opportunities to "shop locally."

MARKETING AND ECONOMIC DEVELOPMENT

Fiscal Year 2017-2018 Accomplishments

- MCCVB 2017-2018 Third Quarter Report: Economic impact to the City from July 1, 2017 to March 31, 2018 for booking (group, booking.com and VIC booked nights) totaled \$190,200.
- Visit Carmel: Development and implementation of a wellness tourism campaign to emphasize visitor experiences tied to art immersion, fitness and mindfulness. Partnered with the City and restauranteurs to create a restaurant business improvement district.
- Promotion of filming within the City, including the use of Carmel Beach and other locations for the HBO series "Big Little Lies".

- Continue to promote a cohesive marketing campaign, work collaboratively and leverage funds to promote lodging, dining and shopping within the Village.
- Continue to advocate for sustainable tourism to reduce the environmental impact of visitors and support the City in communicating to residents, businesses and visitors about the importance of protecting the City's natural assets and promoting "green" practices to reduce litter, encourage recycling and reduce the City's carbon footprint.
- Continue efforts to book a variety of musical and other performances at the Forest Theater and the Sunset Center.
- Continue to promote small businesses; work with the City in developing information for new businesses and facilitate outreach opportunities for dialogue between the City and the business community.
- Continue efforts to support the formation of a Carmel Restaurant Business Improvement District. Collect and disburse assessments to the Carmel Hospitality Improvement District, the Monterey County Tourism Improvement District and to the Carmel Restaurant Business Improvement District, once established, in a timely manner.

MARKETING AND ECONOMIC DEVELOPMENT

Budget Summary

- The budget includes \$750,000 to the Sunset Cultural Center (SCC) for managing the Sunset Center and \$20,000 for SCC's management of the Forest Theater.
- Regional Destination Marketing is proposed to remain at \$120,000 and these funds will be provided to Visit Carmel for various marketing efforts to promote overnight stays, dining and retail shopping within the Village.
- As the City's transient occupancy tax continues to grow, the Monterey County Convention and Visitors Bureau (MCCVB) has requested an increase of \$6,136, or 3%, over the FY 2017-2018 Adopted Budget, which is based on a formula of 3% of the City's FY 2016-2017 transient occupancy tax revenues.
- Conversely, the City has received a request from the Carmel Chamber of Commerce for funding of \$30,000 to help offset the cost of operating the Visitor Center. This reflects a \$3,000, or 9%, decrease over the FY 2017-2018 funding level.
- The budget includes \$1,000 to the Monterey County Film Commission to help promote the City as a film location, which is the same amount the City contributed in FY 2017-2018.

Service	Acco	ount			Account Description		Am	ended	Es	timated		pted	Pro	19-20 jected dget
EconDev	101	122	00	42005	Community Promotions	Monterey County Film Commission	\$	1,000	\$	1,000	\$	1,000	\$	1,000
EconDev	101	122	00	42008	Mktg & Economic Dev	SCC-Sunset Center	\$	750,000	\$	750,000	\$	750,000	\$	750,000
EconDev	101	122	00	42008	Mktg & Economic Dev	SCC- Forest Theater	\$	20,000	\$	20,000	\$	20,000	\$	20,000
EconDev	101	122	00	42008	Mktg & Economic Dev	MCCVB*	\$	176,857	\$	176,857	\$	182,995	\$	186,375
EconDev	101	122	00	42008	Mktg & Economic Dev	Regional destination marketing	\$	120,000	\$	120,000	\$	120,000	\$	120,000
EconDev	101	122	00	42008	Mktg & Economic Dev	Chamber of Commerce	\$	33,000	\$	33,000	\$	30,000	\$	30,000
Services a	nd S	uppl	ies				\$1	,100,857	\$,100,857	\$	1,103,995	\$1	,107,375
Total							\$1	,100,857	\$1	,100,857	\$	1,103,995	\$1	,107,375
*Rounded for	led for budgeting, actual amount for FY 18-19 is \$182,993										•			



COMMUNITY PLANNING AND BUILDING

Description

The Community Planning and Building Department includes the Planning, Building and Code Compliance Divisions and is responsible for preserving community character while fostering a vibrant community and a high quality of life for its residents, businesses and visitors.

- The **Planning Division** processes current development applications, maintains the General Plan, and ensures that capital programs, zoning and other activities of the City are consistent with the goals and policies of the Plan.
- The Building Safety Division is responsible for plans examination and inspections of City and private development projects to ensure compliance with building codes.
- The **Code Compliance Division** ensures compliance with the City Municipal Code. This function includes public education and outreach on existing laws and resolving code violations.

Workload Indicators/Performance Measures

The number of permits issued over the past several years has been steady. In 2016, a total of 524 planning permit and 404 building permit applications were received. In 2017, a total of 468 planning permit and 416 building permit applications were received. In 2018 the Department is on pace to issue 508 planning permits and 488 building permits.

Fiscal Year 2017-2018 Accomplishments

- Hired a full-time Building Official, Senior Planner, and Associate Planner
- Streamlined operations within the Building Division for efficiency and improved customer service by updating processes, applications and checklists, and informational brochures
- Established a Building Board of Appeal
- Initiated comprehensive update of Municipal Code Title 17 (Zoning) and Residential Design Guidelines and Municipal Code Title 15 (Building and Construction)
- Drafted ordinances to (1) regulate recreational cannabis and (2) regulate accessory dwelling in compliance with State laws while maximizing local regulatory authority
- Adopted a policy on story pole guidelines to help visualize the impact of new projects and assist staff, Commissioners and Council in the review and approval process
- In tandem with the City Attorney, increased compliance with the City's short-term rental prohibition. Retained professional services to assist in the monitoring of short-term rental listings on websites.

COMMUNITY PLANNING AND BUILDING

- Continue working on the update of Title 17 (Zoning Code) and Design Guidelines
- Complete update of Title 15 (Building and Construction)
- Continue to work with the subcommittee created in FY 17-18 to update the City's Historic Context Statement
- Continue to monitor compliance with the City's short-term rental policy
- Assist City Attorney with code amendments adopting administrative citations
- Hire a full-time Code Compliance Officer

COMMUNITY PLANNING AND BUILDING

Budget Summary

There is a decrease in contractual services compared to FY 2017-2018 as several positions have been filled with full-time staff. It is also anticipated that the full-time Code Compliance Officer will be hired by the start of the new fiscal year. Funding for FY 2018-2019 includes an outside environmental service for the Title 17 zoning update and services of a professional historian for the update to the Historic Context Statement.

Service	Accou	nt		Account Description		17-18		17-18		18-19		19-20
					An	nended	Es	timated		pted		ojected
					Βu	ıdget	Ac	tual	Buc	dget	Bu	dget
CBP- Dept.	101 11	5 20,21,22	41001	Salaries	\$	710,658	\$	634,407	\$	828,293	\$	844,859
CBP- Dept.	101 11	5 20,21,22	41005	Overtime	\$	500	\$	-	\$	-	\$	-
CBP- Dept.	101 11	5 20,21,22	41101	Retirement	\$	30,795	\$	27,137	\$	37,191	\$	37,935
CBP- Dept.	101 11	5 20,21,22	41103	Deferred Compensation	\$	2,550	\$	4,563	\$	4,500	\$	4,590
CBP- Dept.	101 11	5 20,21,22	41104	Health Insurance	\$	164,118	\$	130,839	\$	150,971	\$	153,990
CBP- Dept.	101 11	5 20,21,22	41106	Medicare	\$	11,230	\$	6,873	\$	12,009	\$	12,249
CBP- Dept.	101 11	5 20,21,22	41107	Life Insurance	\$	1,276	\$	966	\$	1,274	\$	1,299
CBP- Dept.	101 11	5 20	41108	Workers Compensation	\$	69,888	\$	55,772	\$	33,685	\$	34,359
CBP- Dept.	101 1	15 20,21,22	41109	Benefits	\$	12,105	\$	10,400	\$	32,760	\$	33,415
Salaries and Be	enefits	Subtotal			\$	1,003,120	\$	870,957	\$	1,100,683	\$1	,122,697
CBP- Dept.	101 11	5 20	42001	Contract Services	\$	218,061	\$	204,165	\$	71,050	\$	72,471
CBP-Planning	101 11	5 20	42015	Other Services	\$	-	\$	-	\$	1,100	\$	1,122
CBP-Planning	101 11	5 20	42101	Office Supplies	\$	4,000	\$	2,328	\$	4,200	\$	4,284
CBP-Plan/Build	101 11	5 20, 21	42102	Publications & Subscriptions	\$	800	\$	765	\$	800	\$	816
CBP-Building	101 11	5 21	42106	Small Tools and Equipment	\$	-	\$	-	\$	430	\$	439
CBP-Plan/Build	101 11	5 20, 21	42115	Other Supplies	\$	-	\$	-	\$	3,950	\$	4,029
CBP-Plan/Build	101 11	5 20, 21	42301	Training & Education	\$	10,880	\$	8,000	\$	5,462	\$	5,571
CBP-Plan/Build	101 11	5 20, 21	42302	Conferences & Meetings	\$	-	\$	-	\$	6,400	\$	6,528
CBP-Plan/Build	101 11	5 20, 21	42304	Dues & Memberships	\$	2,180	\$	2,215	\$	4,075	\$	4,157
CBP-Planning	101 11	5 20	42305	Mileage Reimbursement	\$	-	\$	-	\$	200	\$	204
CBP-Planning	101 11	5 20	42403	Printing	\$	2,500	\$	2,039	\$	2,000	\$	2,040
Services and S	upplie	s Subtotal			\$	238,421	\$	219,512	\$	99,667	\$	101,660
Total					\$	1,241,541	\$	1,090,469	\$	1,200,350	\$1	,224,357



Description

The Library Department provides programs, materials, and reference services to cardholders and visitors of all ages, and offers an outreach program that delivers books to the homebound in the Carmel area. The print and online collections include books, e-books, audio books, movies, recorded books, and large print materials whose emphases include the history of Carmel-by-the-Sea, travel, art and medical reference.

There are five divisions within the Library:

- Administration manages library staff, buildings, and finances, and acts as liaison to the Harrison Memorial Library Board of Trustees.
- Circulation is responsible for the lending, renewing, return and shelving of library items.
- Youth Services organizes and delivers library services and programs to children and young adults.
- **Reference** staff provides library users with direction to library materials, advice on library collections and services, and expertise on multiple kinds of information from multiple sources.
- **Local History** serves as a resource for reference and original materials that document the history of Carmel-by-the-Sea and the surrounding area.

Both the Harrison Memorial Library (Main Library) and the Park Branch are governed by a five-member Board of Trustees appointed by the City Council. The Harrison Memorial Library Board of Trustees, the Carmel Public Library Foundation and the City work together in partnership to ensure that the Harrison Memorial Library continues to be an important, integral and vital part of our community. The goal of this partnership is to sustain the historic tradition of providing free public library service of excellent quality for the residents and visitors of the City of Carmel and the Monterey Peninsula.

The Community Activities Department's primary role is to manage and coordinate the delivery of a variety of new and ongoing special events within the community. It is responsible for issuing special event permits and working with special event organizers to ensure that events held in the City are safe and conducted in compliance with City rules. The Community Activities staff also plans and executes all City-sponsored special events, including the Fourth of July Celebration, the Pumpkin Roll, the City Birthday Party and Parade, Homecrafters' Marketplace, Veterans Day and Memorial Day ceremonies, the Holiday Tree Lighting, and – new for this fiscal year – one additional street dance for a total of two community street dances.

Workload Indicators/Performance Measures

Library:

Workload Indicators / Performance Measures

- Answered 21,194 reference and information questions
- Loaned 285 items to other libraries across the United States
- Catalogued and processed 68,960 items
- Issued 9,058 library cards
- 73,522 library items were circulated
- 5,408 people attended library programs
- 6,187 people used the library's public computers
- The library's digital content was accessed 10,107 times

Community Activities:

Workload Indicators / Performance Measures

- Planned and facilitated eight City-sponsored special events
- Answered over 1,000 beach, film, and special event questions
- Issued 75 special event permits
- An estimated 5,000 people attended City-sponsored Special Events

Fiscal Year 2017-2018 Accomplishments

- Library: Continued to work on the implementation of the Library's Strategic Plan.
- Community Activities: Facilitated one street dance as an additional City event.

- Library: Continue implementation of the Library's Strategic Plan and begin the Design Phase of the Main Library Meeting Space Project.
- Community Activities: Continue to streamline processes through the use of Laserfiche for online special event permit applications and work with the Community Activities and Cultural Commission to explore possibilities for adding new events.

Budget Summary

- The City funds the personnel and building maintenance costs for operating the Main and Park Branch libraries. This funding allows the Main Library to be open on Sunday afternoons (1-5 pm) and increases the existing weekday morning hours to provide consistent operating hours between the two branches.
- The sources of funding for library materials, programs and services are the Carmel Public Library Foundation (88%), the Friends of the Library (7%) and library fines and fees (5%).
- Community Activities department expenses include costs for advertising; printing of tickets, banners and signage; event and office supplies. Contractual Services includes the cost of renting portable toilets (\$16,000) as well as the costs for audio and tree decorating. Community Promotions expenses are the costs incurred for City events such as health permits, tents, decorations, food and beverages, flowers and other supplies. These costs for larger events such as July 4th, the City Birthday Party, the Pumpkin Roll and the Street Dance range from \$2,500 to \$4,500 per event.

Library

Service	Acc	ount			Account Description	Am	17-18 ended dget	Es	17-18 timated tual	Ad	18-19 opted dget	Pro	18-19 ojected dget
Library	101	120	00	41001	Salaries	\$	614,317	\$	536,242	\$	615,324	\$	627,630
Library	101	120	00	41003	Salaries -Part time	\$	244,288	\$	115,623	\$	225,910	\$	230,428
Library	101	120	00	41101	Retirement	\$	36,289	\$	31,803	\$	37,698	\$	38,452
Library	101	120	00	41103	Deferred Compensation	\$	2,700	\$	6,763	\$	4,239	\$	4,324
Library	101	120	00	41104	Health Insurance	\$	112,629	\$	103,096	\$	107,450	\$	109,599
Library	101	120	00	41105	Social Security	\$	13,487	\$	4,596	\$	11,386	\$	11,614
Library	101	120	00	41106	Medicare	\$	12,450	\$	9,672	\$	12,198	\$	12,442
Library	101	120	00	41107	LTD/STD/Life	\$	1,408	\$	1,289	\$	1,279	\$	1,305
Library	101	120	00	41108	Worker's Comp	\$	78,029	\$	62,269	\$	86,445	\$	88,174
Library	101	120	00	41109	Benefits-MOU Obligations	\$	24,211	\$	16,213	\$	37,440	\$	38,189
Salaries and	Ber	efite	s Su	btotal		\$1	1,139,808	\$	887,566	\$	1,139,369	\$1	,162,156
Library	101	120	00	42001	Contract Services (Fine Arts Preservation)	\$	5,075	\$	755	\$	5,000	\$	5,000
Library	101	120	00	42301	Training & Education		\$0		\$0	\$	1,776	\$	1,812
Services and	d Su	pplie	s S	ubtotal		\$	5,075	\$	755	\$	6,776	\$	6,812
Total						\$1	1,144,883	\$	888,321	\$	1,146,145	\$1	,168,968

Community Activities

Service	Acc	ount			Account Description	FY	17-18	FY	17-18	FY	18-19	FY	19-20
						Am	ended	Es	timated	Add	pted	Pro	ojected
						Bu	dget	Act	tual	Buc	dget	Bu	dget
ComAct	101	121	00	41001	Salaries	\$	79,451	\$	82,628	\$	132,343	\$	134,990
ComAct	101	121	00	41003	Salaries -Part time	\$	23,549	\$	-	\$	-	\$	-
ComAct	101	121	00	41101	Retirement	\$	4,704	\$	4,621	\$	8,482	\$	8,652
ComAct	101	121	00	41103	Deferred Compensation	\$	300	\$	600	\$	525	\$	536
ComAct	101	121	00	41104	Health Insurance	\$	17,654	\$	1,084	\$	16,952	\$	17,291
ComAct	101	121	00	41105	Social Security	\$	1,460	\$	375	\$	-	\$	-
ComAct	101	121	00	41106	Medicare	\$	1,494	\$	1,140	\$	1,919	\$	1,957
ComAct	101	121	00	41107	LTD/STD/Life	\$	156	\$	130	\$	227	\$	232
ComAct	101	121	00	41108	Worker's Comp	\$	9,289	\$	7,413	\$	11,022	\$	11,242
ComAct	101	121	00	41109	Benefits-MOU Obligations	\$	4,035	\$	2,080	\$	8,190	\$	8,354
Salaries and	Ber	efit	s Su	btotal		\$	142,092	\$	100,071	\$	179,660	\$	183,253
ComAct	101	121	00	42001	Contract Services	\$	27,165	\$	23,171	\$	25,000	\$	25,500
ComAct	101	121	00	42005	Community Promotions	\$	33,570	\$	30,000	\$	41,000	\$	41,820
ComAct	101	121	00	42009	Advertising/Legal Notice	\$	4,608	\$	1,000	\$	4,800	\$	4,896
ComAct	101	121	00	42101	Office Supplies	\$	2,359	\$	1,110	\$	1,500	\$	1,530
ComAct	101	121	00	42301	Training & Education	\$	-	\$	-	\$	4,600	\$	4,692
ComAct	101	121	00	42403	Printing	\$	7,400	\$	200	\$	6,900	\$	7,038
ComAct	101	121	00	42405	Telephone	\$	2,010	\$	1,300	\$	1,800	\$	1,836
Services an	d Su	pplie	s S	ubtotal		\$	77,112	\$	56,781	\$	85,600	\$	87,312
Total						\$	219,204	\$	156,852	\$	265,260	\$	270,565

Description

The Public Safety Department includes the Police Department, Ambulance Services, and oversight of Fire Services, which are currently provided by the City of Monterey. The Director of Public Safety/Police Chief manages the Public Safety Department and these three distinct functions.

- The Police Department is responsible for law enforcement and crime prevention within the City. The mission of the Department is to protect and serve, with the primary responsibility of ensuring the rights of citizens and visitors to live in peace and safety.
- The Police Department also oversees the management and operation of the Emergency Operations Center; the Volunteers in Policing Program that assists with daily clerical activities, errands, public outreach and special events and the City Community Emergency Response Team of volunteers ready to assist the community during an emergency situation.
- The Fire Department's primary responsibility is to save lives and protect property through the prevention and control of fires. The Fire Department has operated under a contract with the City of Monterey since 2012. The Public Safety Department manages the contract with the City of Monterey and is responsible for oversight of needed equipment and supplies.
- Carmel Fire Ambulance provides advanced life support ambulance service to the residents of Carmel-by-the-Sea. The ambulance is staffed by paramedic-firefighters and emergency medical technician-firefighters to provide front line medical emergency response and all-hazard response as a key component of the City's public safety services. The City of Monterey also provides administrative oversight of this function through a contractual agreement managed by the Public Safety Department.

Workload Indicators/Performance Measures

- In 2017, the Police Department responded to 13,701 calls for service, the Fire Department responded to 856 calls for service and the Ambulance responded to 692 calls for service in Carmel-by-the-Sea.
- The Fire and Ambulance Departments have a Council performance measure of a response time of less than five minutes to code 3 calls for service 95% of the time. Both Ambulance and Fire exceeded this measure with an average response time of 3 minutes.

Fiscal Year 2017-2018 Accomplishments

The Police Department:

- Completed the outfitting of its parking vehicles with License Plate Reader systems; purchased a SMART car for use as a parking enforcement vehicle; and purchased new citation devices, which include a handheld tablet and portable printer, that are able to be used for both parking and police citations
- Secured State funds to complete the purchase and upgrade of our 911 phone system (PSAP) and successfully navigated the federal government (FEMA) disaster reimbursement process in order to recover funds spent on responding to the February 2017 winter storms
- Replaced the aging roof antennae and purchased two new electric bicycles funded by donations to the Bicycle Patrol Team.
- Updated the City's Emergency Operations Plan.

- Continue with the audit of the Parking Enforcement Division of the Police Department in order to improve the cost recovery of fees and enhance services.
- Recruit, hire and train personnel to fill vacancies in the Police Department.
- Continue to look for ways to best manage the City's ambulance services through the Monterey County Emergency Medical Services Department, Monterey Fire Department, and the Police Department.

Budget Summary- Police

- Contractual services within the Police Department are budgeted at \$245,392 and include a variety of vendors and functions, with some of the largest expenses attributed to: (1) Monterey County Sheriff Automates Criminal Justice system to allow the Department's dispatch to communicate with the Department of Justice (\$68,000); (2) Private security services for beach patrols (\$35,000); Replacement of body cameras (\$18,650): Monterey County Sheriff for jail bookings (\$18,000); Subscription services to TracNet (\$17,000); Yearly Contract fees for PCS Mobile (License Plate Recognition Systems) (\$10,500) and Recruitment, background and investigative services (\$8,000).
- Vehicle maintenance, fuel and building maintenance, which together total \$71,500, are new expenses for Police in FY 2018-2019. Previously these citywide expenses were budgeted within the Public Works Department.
- Equipment maintenance includes \$28,080 for the City's pro-rated share of site leases for analog and digital communications, utilities at sites, and support costs for IT maintenance pertaining to the Next Generation Radio, a radio communications system for all users in law enforcement, fire, medical, and public works. The debt service payment for the City's portion of the radio project bond is budgeted within the Debt Service fund.
- The cost of uniforms is budgeted within the Other Expenditures account for \$15,000.

Service	Acco	ount			Account Description	FY	17-18	FY	17-18	FY	18-19	FY	19-20
						Am	ended	Est	imated	Add	opted	Pro	jected
						Bu	dget	Act	ual	Bu	dget	Bud	dget
Police	101	116	00	41001	Salaries					\$	751,329	\$	766,356
Police	101	116	00	41002	Salaries -Safety					\$	1,663,622	\$	1,696,894
Police				•	Salaries Total	\$	2,307,031	\$	2,007,370	\$	2,414,951	\$	2,463,250
Police	101	116	00	41003	Salaries- Part Time Assistance	\$	20,000	\$	-	\$	-	\$	-
Police	101	116	00	41006	Overtime -Safety	\$	175,000	\$	174,035	\$	175,000	\$	178,500
Police	101	116	00	41009	Holiday in Lieu	\$	123,676	\$	93,086	\$	133,800	\$	136,476
Police	101	116	00	41101	Retirement					\$	40,652	\$	41,465
Police	101	116	00	41102	Retirement -Safety					\$	254,525	\$	259,616
Police					Retirement-Total	\$	276,536	\$	245,601	\$	295,177	\$	301,081
Police	101	116	00	41103	Deferred Compensation	\$	7,500	\$	9,378	\$	10,020	\$	10,220
Police	101	116	00	41104	Health Insurance	\$	410,686	\$	334,945	\$	394,122	\$	402,004
Police	101	116	00	41105	Social Security	\$	1,419	\$	-	\$	-	\$	-
Police	101	116	00	41106	Medicare	\$	36,375	\$	30,878	\$	37,479	\$	38,229
Police	101	116	00	41107	LTD/STD/Life	\$	3,494	\$	3,302	\$	3,772	\$	3,847
Police	101	116	00	41108	Worker's Comp	\$	203,816	\$	162,648	\$	209,758	\$	213,953
Police	101	116	00	41111	Uniform Allowance	\$	38,880	\$	30,090	\$	36,000	\$	36,720
Salaries a	and E	Benef	fits S	Subtotal		\$	3,604,413	\$	3,091,333	\$	3,710,079	\$	3,784,281
Police	101	116		42001	Contract Services	\$	212,871	\$	164,375	\$	245,392	\$	250,300
Police	101	116	00	42005	Community Promotions	\$	3,350	\$	1,267	\$	2,300	\$	2,346
Police	101	116	00	42101	Office Supplies	\$	10,900	\$	6,039	\$	8,600	\$	8,772
Police	101	116	00	42102	Publications & Subscriptions	\$	2,345	\$	1,270	\$	705	\$	719
Police	101	116	00	42104	Safety Equipment and Supplies	\$	21,000	\$	15,000	\$	13,500	\$	13,770
Police	101		00	42107	Gas and Oil	\$	-	\$	-	\$	35,000	\$	35,700
Police	101	116	00	42201	Building Maintenance	\$	-	\$	-	\$	3,500	\$	3,570
Police	101		00	42202	Equipment Maintenance	\$	36,380	\$	2,000	\$	42,780	\$	43,636
Police	101		00	42203	Vehicle Maintenance	\$	-	\$	-	\$	33,000	\$	33,660
Police	101		00	42301	Training & Education	\$	27,820	\$	22,169	\$	22,620	\$	23,072
Police	101		00	42304	Dues & Memberships	\$	1,600	\$	1,000	\$	2,300	\$	2,346
Police	101		00	42403	Printing	\$	4,300	\$	3,927	\$	4,500	\$	4,590
Police	101	116	00	42404	Shipping/Postage/Freight	\$	500	\$	905	\$	500	\$	510
Police	101	116		42405	Telephone/Communications	\$	9,000	\$	8,362	\$	14,984	\$	15,284
Police	101	116	00	42415	Other Expenditures	\$	9,500	\$	4,264	\$	15,000	\$	15,300
Services	Services and Supplies Subtotal					\$	339,566	\$	230,578	\$	444,681	\$	453,575
Total						\$	3,943,979	\$	3,321,911	\$	4,154,760	\$	4,237,855

Budget Summary-Fire

- Some of the larger expenses within contract services include \$2,381,392 to the City of Monterey to provide fire services to the Village and \$23,600 to Monterey County for dispatch services. The cost of the agreement with the City of Monterey for fire services reflects an increase of \$188,320, or 5%, over the current year cost. However, as noted in the Ambulance narrative, there is a significant decrease in ambulance administrative services in the upcoming fiscal year. The overall increase to the agreement with the City of Monterey for both fire and ambulance service is \$116,537, or 5% above the FY 2017-2018 budget.
- Fuel and vehicle maintenance are budgeted at \$10,000 each or \$20,000 in total, which are new expenses in FY 2018-2019.
- The FY 2018-2019 budget includes \$30,000 as a placeholder for potential payment to the City of Monterey for the FY 2017-2018 fire "true up" of actual costs incurred in providing services to Carmel.

Service	Acco	ount			Account Description	FY	17-18	FY	17-18	FY	18-19	FY	19-20
						Ame	ended	Est	imated	Add	opted	Pro	jected
						Bud	dget	Act	ual	Bu	dget	Bud	lget
Fire	101	117	00	42001	Contract Services	\$	2,292,498	\$	2,292,498	\$	2,454,125	\$	2,503,208
Fire	101			42005	Community Promotions	\$	1,500	\$	500	\$	1,000	\$	1,020
Fire	101			42103	Medical Supplies	\$	3,000	\$	600	\$	3,000	\$	3,060
Fire	101	117	00	42104	Safety Equipment and Supplies	\$	16,416	\$	16,959	\$	9,000	\$	9,180
Fire	101	117	00	42106	Small Tools and Equipment	\$	2,000	\$	3,098	\$	-	\$	-
Fire	101	117	00	42107	Gas and Oil	\$	-	\$	-	\$	10,000	\$	10,200
Fire	101	117	00	42202	Equipment Maintenance	\$	8,250	\$	440	\$	7,100	\$	7,242
Fire	101	117	00	42203	Vehicle Maintenance	\$	500	\$	-	\$	10,000	\$	10,200
Services	vices and Supplies Subtotal					\$	2,324,164	\$	2,314,095	\$	2,494,225	\$	2,544,110
Total						\$	2,324,164	\$	2,314,095	\$	2,494,225	\$	2,544,110

Budget Summary- Ambulance

- Contract services total \$164,963 and some of the larger expenses include \$70,000 to the City of Monterey to provide station coverage for Carmel staff; \$19,223 to the City of Monterey for regulatory oversight of the ambulance function and \$60,000 for ambulance billing services. The cost of the contract with the City of Monterey for ambulance administration is proposed to decrease from \$91,506 to \$19,223 in FY 2018-2019.
- Overtime incurred by City staff is another large expense for this function and is budgeted at \$140,706 for FY 2018-2019.
- The operating cost of Ambulance is offset, in part, by recouping the cost of medical transports. The City's third party billing provider has projected revenue, based upon the types of medical transports provided and the negotiated rates by Medicare and other insurance carriers to be \$601,150. However, based upon timing of payments, the writing off of bad debt and the issuing of refunds, the City has budgeted \$450,865 in revenue for FY 2018-2019, which is similar to the revenues historically received by the City.

Service	Acco	ount			Account Description	FY	17-18	FY	17-18	FY	18-19	FY	19-20
0011100		Juine			Produit Bood iption		ended		timated		opted		jected
						Buc	lget	Act	ual		dget		lget
Amb	101	118	00	41002	Salaries -Safety	\$	552,164	\$	585,365	\$	591,044	\$	602,865
Amb	101	118	00	41005	Overtime	\$	140,000	\$	182,550	\$	140,706	\$	143,520
Amb	101	118	00	41007	Paid Call Firefighter	\$	10,000	\$	-	\$	-	\$	-
Amb	101	118	00	41009	Holiday in Lieu	\$	56,747	\$	66,269	\$	60,757	\$	61,972
Amb	101	118	00	41102	Retirement -Safety	\$	76,928	\$	89,132	\$	86,167	\$	87,890
Amb	101	118	00	41103	Deferred Compensation	\$	-	\$	-	\$	1,800	\$	1,836
Amb	101	118	00	41104	Health Insurance	\$	78,639	\$	75,658	\$	84,640	\$	86,333
Amb	101	118	00	41106	Medicare	\$	9,655	\$	11,984	\$	10,790	\$	11,006
Amb	101	118	00	41107	LTD/STD/Life	\$	912	\$	790	\$	858	\$	875
Amb	101	118	00	41108	Worker's Comp	\$	49,193	\$	39,257	\$	57,790	\$	58,946
Amb	101	118	00	41111	Uniform Allowance	\$	-	\$	5,211	\$	3,600	\$	3,672
Salaries	and E	Bene	fits S	Subtotal		\$	974,238	\$	1,056,216	\$	1,038,152	\$	1,058,915
Amb	101	118	00	42001	Contract Services	\$	210,246	\$	210,246	\$	164,963	\$	168,262
Amb	101	118	00	42101	Office Supplies	\$	1,100	\$	700	\$	1,100	\$	1,122
Amb	101	118	00	42103	Medical Supplies	\$	33,740	\$	31,452	\$	31,740	\$	32,375
Amb	101	118	00	42104	Safety Equipment and Supplies	\$	8,000	\$	7,246	\$	8,000	\$	8,160
Amb	101	118	00	42107	Gas and Oil	\$	-	\$	-	\$	10,000	\$	10,200
Amb	101	118	00	42201	Building Maintenance	\$	-	\$	-	\$	2,500	\$	2,550
Amb	101	118	00	42202	Equipment Maintenance	\$	4,000	\$	3,602	\$	7,000	\$	7,140
Amb	101	118	00	42203	Vehicle Maintenance	\$	10,200	\$	160	\$	17,000	\$	17,340
Amb	101	118	00	42301	Training & Education	\$	4,100	\$	3,140	\$	7,100	\$	7,242
Services	rices and Supplies Subtotal						271,386	\$	256,546	\$	249,403	\$	254,391
Total						\$	1,245,624	\$	1,312,762	\$	1,287,555	\$	1,313,306

PUBLIC WORKS

Description

The mission of the Public Works Department is to provide and maintain public infrastructure, services, facilities, and equipment that contribute to the health, safety, and well-being of the community and do so in an efficient and cost-effective manner with minimal detrimental effects on the environment. Located at the Public Works Yard on Junipero Avenue, between 4th and 5th Avenues, the department consists of 21 staff (currently 4 vacancies) in six divisions with responsibilities as follows:

Administration: budgeting, purchasing, preparing Council reports and presentations, engineering services, serve on Traffic Safety Committee, and day-to-day oversite of the five operating divisions.

Environmental Compliance: stormwater quality testing to comply with state regulations, trash diversion goals/recycling/composting, development plan review, construction site inspections, coordinating with regional committees and agencies, training and public outreach.

Facilities Maintenance: ongoing maintenance and repair of 33 City-owned buildings with 146,200 square feet, capital project support, oversee janitorial services, implement small projects.

Forestry, Parks and Beach: support the Forest & Beach Commission, maintain 8 municipal parks, Carmel Beach and the shoreline pathway, manage 10,000 City-owned trees, process tree removal and pruning permits, oversee improvements to North Dunes and Mission Trail Nature Preserve, and oversee landscape maintenance services.

Project Management: develop the Capital Improvement Plan, perform condition assessments, cost estimating, design, inspection, and manage construction of capital improvement projects, administer public bidding process, and coordinate with utilities, designers, contractors, and other departments.

Streets Maintenance: maintain City street pavement, sidewalks, and curbs, repair potholes, install traffic signs, striping and pavement markings, street sweeping, coordinate maintenance and repairs of City fleet, review encroachment permit applications, support City events, and emergency response.

Workload Indicators / Performance Measures for FY 2017/18

- Responded to an estimated 250 customer service requests.
- Used 48 tons of hot mix asphalt to repair potholes and berms.
- Used 130 gallons of paint for curbs, traffic striping, and pavement markings.
- Maintained over 500 traffic and street name signs.
- Planted an estimated 82 trees.
- Removed an estimated 182 dead or diseased trees.
- Maintained 21 Public Works vehicles and equipment motor pool.

Fiscal Year 2017-2018 Accomplishments

- Hired two Project Managers and made substantial progress on the FY 2017-18 capital improvement plan including the fire station vehicle exhaust system and air compressor; the 4th Avenue reclaimed water connection project; drainage repairs at 5th Avenue and Junipero Avenue; 5th Avenue, Torres to Guadalupe Streets, Drainage Improvement project; design of the Police Building Renovation and Expansion project; Fuel Station Decommissioning project; North Dunes Habitat restoration project; the ADA Transition Plan project and the Geographic Information System (GIS) project.
- Supported TAMC's county-wide initiative to perform a multi-agency pavement condition survey. The City's survey, now 10 years old, will be updated this summer.
- Oversaw the \$2.18 million contract to repave Ocean Avenue, (Junipero to Monte Verde), and 15 residential streets, including the Lincoln and 3rd Cul-de-Sac Safety Project. Contract includes 38 accessibility ramps, drainage and sidewalk repairs.
- Received a \$25,000 grant from the Monterey Peninsula Regional Park District for signage and other improvements at the Mission Trail Nature Preserve and made improvements to the Preserve's Mountain View entrance.
- Began repairs of Carmel Beach access stairs using in-house resources, which is anticipated to save \$100,000 compared to hiring an outside contractor.
- Repaired the stage, gate, and fencing at the Forest Theater.
- Received the Platinum Energy Savings Beacon Spotlight Award for achieving a 46% reduction in energy use, the highest reduction in Monterey County
- Installed 2, dual-port Electric Vehicle charging stations (Sunset Center and Vista Lobos).
- Council passed an Ordinance, prepared by Public Works, eliminating plastic utensils, straws, and disposable food packaging. The Department made progress with recycling and organic food waste programs, trash assessments, and attempts to address cigarette litter.
- Presented the 1st Annual Public Works Report and Infrastructure Report Card which identified conditions, strengths, and weaknesses of our core infrastructure.
- Implemented a mass-production approach to solicit Statements of Qualifications from 54 interested firms covering 20 professional service categories/retained 3 environmental firms.
- Revamped/updated templates for Professional Services Agreements and Construction
 Contracts and increased outreach during bidding for construction projects resulting in at least
 four responsible contractors bidding on the past three contracts.

PUBLIC WORKS

- Prepare a Trash Diversion Compliance Plan and present Trash Update to Council.
- Implement trash and recycling containers at Devendorf Park.
- Continue making measurable progress with recycling and organic food waste programs.
- Implement Storm Water Compliance initiatives, such as food service Inspections by CAWD.
- Begin LED retrofit program for several City-owned buildings.
- Complete construction and paving of Ocean Avenue, (Junipero to Monte Verde), and 15 residential streets, including the Lincoln and 3rd Cul-de-Sac Safety Project.
- Design, bid, and construct the FY 2018/19 Paving Project (26 slurry and 8 overlay streets).
- Construct the 5th Avenue, Torres to Guadalupe Streets, Drainage Improvement Project.
- Complete final design, bid, and start construction of the Police Building Renovation and Expansion Project.
- Support the Police Department's Pole Security Camera Project.
- Support the Harrison Memorial Library meeting space and lobby renovation project.
- Design, bid, and construct HVAC System Modifications at both Libraries.
- Complete decommissioning of the Fuel Station at the Public Works Yard.
- Support the pavement condition survey and Street Saver update in conjunction with TAMC.
- Develop a 5-year Capital Improvement Plan.
- Continue tree removal, railing, and other efforts per the North Dunes Habitat Restoration Plan.
- Complete repairs to the Carmel Beach access stairs.
- Reconstruct the railing system along the Scenic Drive Pathway.
- Continue removal of invasive, non-native, and dead trees in Mission Trail Nature Preserve.
- Bid and award multi-year contracts for on-call tree cutting, pruning, and stump removals.
- Launch a long-term Tree Planting Initiative and associated Task Force.
- Work with Community Planning & Building to streamline and standardize Conditions of Approval and Findings associated with private development applications and encroachment permits.
- Update the City's Purchasing Ordinance with Finance.
- Condition, monitor, and inspect the PG&E Gas Line Project, should it be permitted.
- Complete the set up phase of the City-wide GIS project and develop applications.
- Complete the ADA Transition Plan, and begin to implement high priority ADA upgrades.
- Present the 2nd Annual Public Works Report and Infrastructure Report Card.
- Design, bid, and rebuild the rigging system, outdoor stage, and boilers at Sunset Center.
- Fill vacant Senior Maintenance Worker and Tree Care Specialist positions.

Budget Summary

- Contracted Services is on par with the current fiscal year and budgeted at \$860,646. While there are increased costs of about 3% for the existing janitorial and landscape maintenance contracts, as well as new costs for water sampling and inspections, and stormwater permit and reporting requirements due to State environmental compliance regulations, these costs are offset by a reduction in other proposed services for beach sand redistribution and tree work.
- The combined budget for Office Supplies, Publications/Subscriptions, Training, and Dues/Memberships increased overall by \$7,445 over last year, primarily due to the addition of two, full-time project managers to the Public Works team. These professionals are focused on implementing the backlog of capital improvement projects.
- Materials and Supplies increased by 14% from the FY 17-18 adopted budget of \$90,000 to the proposed \$105,000. This reflects the increasing cost of materials, including lumber, plumbing and electrical supplies, asphalt, base rock, traffic signs, plants, fertilizer, pet waste disposal bags, and traffic paint. In addition, the Department will purchase public litter containers utilizing specialized State grant funds for this purpose.
- Gas/Oil Equipment Maintenance and Vehicle Maintenance decreased significantly for a total reduction of \$101,000. This is a result of splitting up fuel, equipment, and vehicle maintenance costs with the Public Safety fleet. Combined with Public Safety, the cost of fuel is anticipated to increase due to decommissioning of the City's fueling station and reliance on commercial fueling stations. The most significant variable in this category is the cost for repairs for the Ambulance, which is now included in the Police Department's (Ambulance function) operating budget.

PUBLIC WORKS

Service	Acco	ount			Account Description	FY	17-18	FY	17-18	FY	18-19	FY	19-20
						Am	ended	Est	timated	Add	pted	Pro	ojected
						Bu	dget	Act	ual	Buc	dget	Bu	dget
Public Works	101				Salaries	\$1	,533,270	\$1	,129,795	\$	1,690,982	\$1	,724,802
Public Works	101	119	40-45	41006	Overtime	\$	15,000	\$	12,535	\$	-	\$	-
Public Works	101				Retirement	\$	72,382	\$	60,692	\$	84,867	\$	86,564
Public Works	101	119	40-45	41103	Deferred Compensation	\$	8,100	\$	10,930	\$	11,700	\$	11,934
Public Works	101	119	40-45	41104	Health Insurance	\$	324,748	\$	178,019	\$	246,052	\$	250,973
Public Works	101	119	40-45	41106	Medicare	\$	22,282	\$	15,474	\$	24,581	\$	25,073
Public Works	101	119	40-45	41107	LTD/STD/Life	\$	2,800	\$	2,305	\$	2,908	\$	2,966
Public Works	101	119	40-45	41108	Worker's Comp	\$	139,167	\$	111,058	\$	144,266	\$	147,151
Public Works	101	119	40-45	41109	Benefits- MOU Obligations	\$	20,176	\$	27,040	\$	77,520	\$	79,070
Public Works	101	119	40-45	41110	Uniform Allowance	\$	3,432	\$	3,432	\$	4,228	\$	4,313
Salaries and	Ben	efits	Subto	tal		\$2	2,141,357	\$1	,551,280	\$	2,287,104	\$2	,332,846
Public Works	101	119	40-45	42001	Contract Services	\$	860,528	\$	800,000	\$	860,646	\$	877,859
Public Works	101	119	40-45	42101	Office Supplies	\$	6,000	\$	1,835	\$	8,000	\$	8,160
Public Works	101	119	40-45	42102	Publications & Subscriptions	\$	2,100	\$	750	\$	2,500	\$	2,550
Public Works	101	119	40-45	42104	Safety Equipment and Supplies	\$	11,200	\$	8,250	\$	11,000	\$	11,220
Public Works	101	119	40-45	42105	Materials and Supplies	\$	103,376	\$	107,800	\$	105,000	\$	107,100
Public Works	101	119	40-45	42106	Small Tools and Equipment	\$	3,400	\$	650	\$	3,500	\$	3,570
Public Works	101	119	40-45	42107	Gas and Oil	\$	56,624	\$	51,995	\$	20,000	\$	20,400
Public Works	101	119	40-45	42202	Equipment Maintenance	\$	80,000	\$	71,275	\$	4,000	\$	4,080
Public Works	101	119	40-45	42203	Vehicle Maintenance	\$	16,000	\$	3,883	\$	41,000	\$	41,820
Public Works	101	119	40-45	42301	Training & Education	\$	10,000	\$	7,045	\$	17,000	\$	17,340
Public Works	101	119	40-45	42304	Dues & Memberships	\$	2,600	\$	2,234	\$	645	\$	658
Public Works	101	119	40-45	42403	Printing	\$	1,000	\$	350	\$	1,000	\$	1,020
Public Works	101	119	40-45	42408	Permits and Licenses	\$	9,600	\$	9,295	\$	9,500	\$	9,690
Public Works	101	119	40-45	42409	Rentals	\$	2,700	\$	1,700	\$	1,000	\$	1,020
Services and	Sup	plies	Subto	otal		\$1	,165,128	\$1	,067,062	\$	1,084,791	\$1	,106,487
Total		-				\$3	3,306,485	\$2	2,618,342	\$	3,371,895	\$3	,439,333

CAPITAL IMPROVEMENT PLAN

CAPITAL IMPROVEMENT PLAN (CIP)

Description

The City defines a capital project as a fixed asset having a useful life of 10 years or more and costing over \$10,000. While the City's facility, environmental, infrastructure and technology needs are great, financial constraints limit the number of projects to be funded. Thus, 21 projects are adopted in FY

2018-19, of which 7 are carried over from the current fiscal year. The projects are recommended for inclusion within the CIP as they meet at least one of the funding criteria.

Based on these criteria, the projects recommended for funding include the renovation and expansion of the Police Department; the paving and slurry seal of streets; the restoration of the Scenic Pathway; sidewalk repairs; upgrade of the heating and HVAC systems at the two libraries (carried over from FY 2017-18); installation of security pole cameras at various entrance/exit locations in town (carried over from

Funding Criteria

Enhance public safety
Ensure public health
Critical infrastructure
Essential maintenance
Protect sensitive habitat
Rebuild the foundation

FY 2017-18); ongoing habitat restoration efforts in the North Dunes and the removal of invasive trees in the Mission Trail Nature Preserve; installation of a generator at the main library (carry over from FY 2017-18); replacement of stage rigging at the Sunset Center; the purchase of new encryption radios for public safety (carried over from FY 2017-18); the purchase of a pickup truck for the Public Works Department and an electric motorcycle for the Police Department; maintenance to the beach staircases; the design of a replacement boiler at the Sunset Center; installation of median lights on Ocean Avenue and lighting along the pedestrian ramp between the parking lots at the Sunset Center; a pilot program to test tree planting and tree watering methods; the first phase of the implementation of the forthcoming recommendations from the ADA Transition Plan and initial funding to augment future donations for the restoration of the World War I Memorial. In addition, the CIP includes a project to redesign the main library to create space for community meetings. Detailed descriptions of these projects are included within this section for reference.

The City made great strides toward investing in its infrastructure in Fiscal Year 2017-18, including executing a robust paving project within various residential neighborhoods, the installation of accessible sidewalk ramps at Scenic and Eighth Avenue and the pavement of Ocean Avenue. A major project to address long-standing drainage issues will be underway shortly and will span from along Fifth Avenue from Torres to Guadalupe, Guadalupe to Carpenter, and then Carpenter toward, and including part of, Fourth Avenue. The FY 2018-19 CIP continues to invest in streets and sidewalks, with sidewalk funding exponentially increasing from the initial investment of \$75,000 in Fiscal Year 2014-2015, to \$125,000 in Fiscal Year 17-18, to the proposed \$245,000 in FY 18-19. Recognizing the importance of protecting its sensitive habitats, funding is allocated to continue the

CAPITAL IMPROVEMENT PLAN

ongoing multi-year effort to restore the North Dunes, combat invasive plant species including tree removal within the Mission Trail Nature Preserve and to provide a restoration to the well-loved (and worn) Scenic Pathway. Several projects will progress to the next phase in FY 2018-19 based upon substantial work performed in FY 2017-18, including the completion of the accessibility (ADA) Transition Plan and the design of the Police Department Renovation and Expansion project.

The FY 2018-2019 Adopted Budget includes \$4,121,040 in funding for the 21 identified capital projects. When the Harrison Memorial Library Meeting Space project, which will be funded by the Library Board of Trustees and the Carmel Public Library Foundation, is included, the total cost of the capital improvement plan is \$4,371,040. Funding for these projects comes from a variety of sources as noted in *Table 1, FY 18-19 Adopted Funding*.

Table 1: FY 18-19 Adopted Funding Sources

Construction in Progress Budget	\$3,746,690
Use of General Fund Balance	\$1,730,432
Carryover of Unspent Funds	\$659,618
Transporation Safety- 18-19 Revenue	\$175,480
Gas Tax 18-19 Revenue	\$98,452
General Fund- Prior years' Donations	\$15,000
General Fund- RSTIP 18-19 Revenue	\$42,705
Urban Forest Restoration Fund	\$25,003
Measure D Transfer 18-19 Revenue	\$1,000,000
Vehicle and Equipment Fund Budget	\$ 374,350
Use of New VEF Balance	\$ 108,012
Carryover of Unspent Funds	\$ 191,338
General Fund Balance	\$ 15,000
Measure D Fund Balance	\$ 60,000
Capital Improvement Plan Budget	\$ 4,121,040
Construction in Progress Budget	\$ 3,746,690
Vehicle and Equipment Fund Budget	\$ 374,350

City of Carmel-by-the-Sea, CA

Capital Improvement Plan

FY 18 thru FY 22

PROJECTS BY YEAR

Project Name	Department Project #		Priority	Project Cost	
FY 18					
Ocean Avenue Median Lighting (Carryover)	Community Planning & Bldg	CPB-1718-05	n/a	30,000	
Harrison Memorial Library Generator (Carryover)	Library & Community Activities	ASD-1718-01	1	60,000	
HVAC Systems at HML & PBL Libraries (Carryover)	Library & Community Activities	LIB-1718-06	n/a	116,250	
Harrison Memorial Library Meeting Space	Library & Community Activities	LIB-18-19-01	n/a	250,000	
Encryption (Carryover)	Safety: Police	POL-1718-02	n/a	49,350	
Security Pole Cameras (Carryover)	Safety: Police	POL-1718-05	n/a	110,000	
Police Electric Motorcycle	Safety: Police	POL-1819-02	n/a	25,000	
Sidewalk Repairs (Multi-year)	Services: Public Works	PW-1718-02	n/a	245,000	
Citywide Paving Project/Street & Road (Multi-year)	Services: Public Works	PW-18-19-02	n/a	950,437	
Police Bldg Renovation & Expansion-Construction	Services: Facilities	POL-18-19-03	n/a	1,900,000	
World War I Monument Restoration	Services: Facilities	PW 18-109-03	n/a	3,000	
Public Works Facility Maintenance Truck	Services: Facilities	PW 18-19-01	n/a	45,000	
ADA Updates- Year 1 (Multi-Year)	Services: Facilities	PW 18-19-02	n/a	20,000	
Sunset Center Boiler Design	Services: Facilities	SC 18-19-02	n/a	25,000	
Sunset Center Stage Rigging	Services: Facilities	SC-18-19-01	n/a	50,000	
Sunset Center Ramp Lighting	Services: Facilities	SC-18-19-02	n/a	10,000	
Scenic Pathway Renovation (Carryover)	Srvs: Forest, Parks, & Beach	FPB-1718-01	n/a	230,000	
North Dunes Habitat Restoration (Multi-year)	Srvs: Forest, Parks, & Beach	FPB-1718-02	n/a	85,000	
Beach Stairs Repairs (Multi-year)	Srvs: Forest, Parks, & Beach	FPB-1718-04	n/a	40,000	
MTNP Improvements (Multi-year)	Srvs: Forest, Parks, & Beach	FPB-1718-05	n/a	100,000	
Tree Planting Initiative/Urban Forest Restoration	Srvs: Forest, Parks, & Beach	FPB-1718-07	n/a	27,003	
	Total for FY 18			4,371,040	
GRAND TOTAL				4,371,040	

Capital Improvement Plan

FY 18 thru FY 22

City of Carmel-by-the-Sea, CA

Project # CPB-1718-05

Project Name Ocean Avenue Median Lighting (Carryover)

Department Community Planning & Bldg
Contact Comm. Planning & Bldg Dir

Type Improvement
Useful Life 10 years

Category Landscape Improvement

Priority

Total Project Cost: \$30,000

Description

This project involves the design and installation of median island lighting on Ocean Avenue with three or more lighting options. Based on public input of the median lighting option that best enhances the aesthetics and safety of the Village, all five medians will ultimately have the same lighting style.

Justification

Council policy, action, and discussions have sought to address the appropriate type and level of lighting along the Ocean Avenue medians.

Expenditures		FY 18	FY 19	FY 20	FY 21	FY 22	Total
Planning/Design/Perm	itting	30,000					30,000
	Total	30,000					30,000
Funding Sources		FY 18	FY 19	FY 20	FY 21	FY 22	Total
Measure D		30,000					30,000
	Total	30,000					30,000

Budget Impact/Other

No funds were spent in Fiscal Year 2017-2018 due to unsuccessful negotiations with a lighting consultant. Therefore, the project is being carried over into Fiscal Year 2018-2019. There will be ongoing electricity and maintenance costs for the care of the median lights once installed. Electricity costs may be reduced if more energy efficient lighting is installed.

Capital Improvement Plan

FY 18 thru FY 22

City of Carmel-by-the-Sea, CA

Project # ASD-1718-01

Project Name Harrison Memorial Library Generator (Carryover)

Department Library & Community Activiti

Contact Public Works Director

Type Equipment
Useful Life 20 years

Category Equipment: Computers

Priority

Total Project Cost: \$60,000

Description

This project involves installation of a transfer switch, a conduit run across the building, and the purchase of a generator to allow the Harrison Memorial Library to remain operational and serve as a gathering place during a power outage or citywide emergency event. The cost is based on a gas-powered built-in generator that will power the entire building. It will also support the backup IT data center in the event of an emergency or disaster at the Police data center.

Justification

This equipment will allow the library to remain operational and to serve as a potential gathering place during a power outage or citywide emergency event. In the event of a major disruption to the Police IT data center, operations will continue at the Library data center. A prolonged power outage at the Library will bring all systems to a halt. This project will prevent that scenario and give IT additional capability for performing hardware maintenance and disaster preparedness testing.

Expenditures		FY 18	FY 19	FY 20	FY 21	FY 22	Total
Equip/Vehicles/Furnisl	nings	60,000					60,000
	Total	60,000					60,000
Funding Sources		FY 18	FY 19	FY 20	FY 21	FY 22	Total
Vehicle/Equipment Replacement Fund		60,000					60,000
	Total	60,000					60,000

Budget Impact/Other

This project was funded for \$30,000 in Fiscal Year 2017-2018 but requires an additional \$30,000 in funding for Fiscal Year 2018-2019. The increased budget allows for backup power to the overall building versus only as backup power for the library IT data center as originally proposed.

FY 18 thru FY 22

City of Carmel-by-the-Sea, CA

Project # LIB-1718-06

Project Name HVAC Systems at HML & PBL Libraries (Carryover)

Department Library & Community Activiti

Contact Public Works Director

Type Improvement

Useful Life

Category Buildings

Priority

Description

Total Project Cost: \$116,250

This project is a carryover from Fiscal Year 2017-2018 and provides funding for the Harrison Memorial Library and Park Branch Library HVAC system updates and replacements. Previously, these were funded as two separate projects but have since been bundled due to commonalities of the work involved.

Justification

The HML furnace, which was installed in March 1998, is 20 years old and nearing the end of its expected life. It does not heat the building adequately, and some public areas receive almost no heat. The staff offices are also not heated. Staff relies on space heaters which pose a potential safety hazard and add to the cost of electricity.

The PBL HVAC system does not work properly and is also at the end of its useful life. Heating and air conditioning work in one area of the library only, the "middle zone" that comprises the Youth Services and Technical Services Departments. The front and rear of the building are not heated or cooled. Electricity costs will be reduced with more energy-efficient HVAC equipment.

Expenditures		FY 18	FY 19	FY 20	FY 21	FY 22	Total
Planning/Design/Perm	nitting	11,625					11,625
Construction/Maintena	ance	104,625					104,625
	Total	116,250					116,250
Funding Sources		FY 18	FY 19	FY 20	FY 21	FY 22	Total
Measure D		116,250					116,250
	Total	116,250					116,250

Budget Impact/Other

A more efficient system is likely to reduce the amount the City spends on utilities and reduce operating costs of the library.

FY 18 thru FY 22

City of Carmel-by-the-Sea, CA

Project # LIB-18-19-01

Project Name Harrison Memorial Library Meeting Space

Department Library & Community Activiti

Contact Library Director

Type Improvement
Useful Life 15 years
Category Buildings

Priority

Total Project Cost: \$250,000

This project proposes improvements to the interior physical space at the Harrison Memorial Library, which would provide much needed free access to dedicated space for small group gatherings. This can be accomplished without disturbing the historic nature of the Harrison Memorial Library building by: (1) Partitioning the area currently used for the reference and large print collection, adjacent to the reference desk to create a gathering space; (2) Combining the reference desk and the circulation desk to a single point of service located where the new books are currently located; 3) Relocating the reference collection to the area where the reference desk is currently located; and (4) Relocating Large Print books to where the catalog stations are currently located, and the replacement of these catalogs with tablets located throughout the library for easier access to searching.

Justification

Description

Currently, in the City of Carmel-by-the-Sea there is no free space available for small group gatherings, which is a need that has been expressed by the community for years and has been reflected in feedback from community workshops and focus groups.

Trends in library usage reflect increases in additional types of usage, such as programming and meeting rooms. The Library's current strategic plan includes a goal that focuses on improvements to the physical spaces to enhance the patron's experience in the library.

Upon the completion of this project our community will have a space to be used for gatherings such as book club meetings, private space for student group work, local non-profit meetings, and in the tradition of Carmel, a space for sharing ideas and discussions. In addition the combination of the circulation and reference desks will improve user experience and increase staff efficiencies

Expenditures		FY 18	FY 19	FY 20	FY 21	FY 22	Total
Planning/Design/Perm	itting	50,000					50,000
Installation		200,000					200,000
	Total	250,000					250,000
Funding Sources		FY 18	FY 19	FY 20	FY 21	FY 22	Total
Donations		250,000					250,000
	Total	250,000					250,000

Budget Impact/Other

The Carmel Public Library Foundation Board of Directors voted at its 3/19/18 meeting to support the project and to fund half of the project from the Foundation's Innovation Fund. The remainder of the proposed project would be funded by donations. At the 3/28/18 meeting, the Harrison Memorial Library Board of Trustees voted unanimously to recommend that the City Council include this project in the FY 2018-19 Capital Improvement Plan. Public Works staff will provide project management to the project.

FY 18 thru FY 22

City of Carmel-by-the-Sea, CA

Project Name Encryption (Carryover)

Project # POL-1718-02

Department Safety: Police

Contact Public Safety Director

Type Equipment
Useful Life 10 years

Category Equipment: Miscellaneous

Priority

Total Project Cost: \$49,350

Description

Encryption is the blocking of radio transmissions through a system that scrambles the signal so personally-owned scanners cannot listen to police conversations. Encryption has been adopted as a part of the County NGEN project. Carmel has been paying the County a debt service yearly amount, which was based on a loan amount to replace the infrastructure needed to implement and support the change from analog radios to a digital format. Each agency is responsible for their own costs associated with encryption. The encryption will be installed in 53 Department radios to include patrol handhelds, vehicles, dispatch and EOC stations. Encryption has been unanimously approved by the Monterey County Police Chiefs and will be required in order to communicate with other police agencies in the County.

Justification

Encryption of the radios is necessary to maintain communication with all of the other county police agencies. Without encryption capabilities, the Carmel Police Department will not be able to hear or communicate with any other agencies. Due to delays by Monterey County, this project will be carried over to FY 2018-2019.

Expenditures		FY 18	FY 19	FY 20	FY 21	FY 22	Total
Equip/Vehicles/Furnisl	hings	49,350					49,350
	Total	49,350					49,350
Funding Sources		FY 18	FY 19	FY 20	FY 21	FY 22	Total
Vehicle/Equipment Replacement Fund		49,350					49,350
	Total	49,350					49,350

Budget Impact/Other	

FY 18 thru FY 22

City of Carmel-by-the-Sea, CA

Project # POL-1718-05

Project Name Security Pole Cameras (Carryover)

Department Safety: Police

Contact Public Safety Director

Type Equipment

Useful Life

Category Equipment: Miscellaneous

Priority

Description Total Project Cost: \$110,000

This project is for the purchase and installation of six sets of camera systems with license plate recognition technology to be placed on the perimeter of the City. These systems connect with existing power poles and each camera system set contains two cameras to capture video in two directions. Each system also contains a license plate reader which captures license plate information on vehicles entering and leaving the City. The license plate reader information will only be used during an investigation following criminal activity and will not be connected to any state or governmental data base nor be used or retained for any reason beyond the established retention limits. The installation of the camera system will provide valuable information should criminal activity take place in the City and the suspect(s) use a motor vehicle to enter and/or leave the City.

Justification

With recent changes to California legislation regarding reduced penalties for drug related crimes there has been an increase of reported property crimes throughout the state. Carmel is not immune to property crimes involving stolen vehicles, residential burglaries, and theft, as well as more serious crimes involving robbery and battery. Pole cameras are being utilized increasingly by communities to provide a higher level of less intrusive security. This type of system will give the Police Department an added tool to provide a higher level of security, as well as the ability to solve more crime in our community.

Expenditures		FY 18	FY 19	FY 20	FY 21	FY 22	Total
Equip/Vehicles/Furnish	nings	110,000					110,000
	Total	110,000					110,000
Funding Sources		FY 18	FY 19	FY 20	FY 21	FY 22	Total
Vehicle/Equipment Replacement Fund		110,000					110,000
'	Total	110,000					110,000

Budget Impact/Other

This project was budgeted at \$80,000 for Fiscal Year 2017-2018; however, based upon cost proposals, from the tentatively selected consultant, additional funding of \$30,000 is required in order to move forward with consultant services and equipment purchase.

FY 18 thru FY 22

City of Carmel-by-the-Sea, CA

Department Safety: Police

Contact Public Safety Director

Type Equipment
Useful Life 15 years
Category Vehicles

Priority

Total Project Cost: \$25,000

Project # POL-1819-02

Project Name Police Electric Motorcycle

Description

The purchase of an all-electric police motorcycle would allow the Police Department greater versatility in the performance of patrol efforts within the City. The current Police BMW Motorcycle is ten years old and needs to be replaced due to its high mileage and use.

The current motorcycle still holds value for specific highway events, such as county traffic enforcement programs, and local events. However, staff have tested the use of an all-electric motorcycle for use in town. Testing found that an all-electric bike fits perfectly within our community and is a cheaper alternative to purchasing a gas powered motorcycle.

Justification

The current police motorcycle is ten years old and should be replaced. With the purchase of the electric motorcycle, the gas motorcycle could be used for another few years in a limited capacity. The electric motorcycle also helps us reduce our carbon footprint and provides cost savings in fuel usage.

Expenditures		FY 18	FY 19	FY 20	FY 21	FY 22	Total
Equip/Vehicles/Furnisl	hings	25,000					25,000
	Total	25,000					25,000
	'						
Funding Sources		FY 18	FY 19	FY 20	FY 21	FY 22	Total
General Fund		15,000					15,000
Vehicle/Equipment Replacement Fund		10,000					10,000
	Total	25,000					25,000

Budget Impact/Other

\$15,000 of the overall costs is from prior donations received by the Police Department, which are already included within the General Fund.

FY 18 thru FY 22

City of Carmel-by-the-Sea, CA

Department Services: Public Works

Contact Public Works Director

Type Maintenance
Useful Life 15 years
Category Sidewalk

Priority

Total Project Cost: \$245,000

Project # PW-1718-02

Project Name Sidewalk Repairs (Multi-year)

Description

This project involves the removal and replacement of existing sidewalks as needed. Sidewalks includes concrete, brick, pavers, and asphalt sections. Broken/adjacent curbs and gutters will also be repaired.

Justification

Removal and repair of sidewalk defects, such as from tree uplifts, increases safety of pedestrians and ADA compliance, improves water retention, and enhances the aesthetics of sidewalks in the business/commercial districts.

Expenditures		FY 18	FY 19	FY 20	FY 21	FY 22	Total
Construction/Maintenand	е	222,500					222,500
Engineering/Design		22,500					22,500
	Total	245,000					245,000
Funding Sources		FY 18	FY 19	FY 20	FY 21	FY 22	Total
Measure D		245,000					245,000
	Total	245,000					245,000

Budget Impact/Other

Replacement of existing sidewalk reduces potential liability from trip and fall claims. Supplemental funding may come from shop owners who may split the cost of sidewalk repairs at that location with the City.

FY 18 thru FY 22

City of Carmel-by-the-Sea, CA

Project # PW-18-19-02

Project Name Citywide Paving Project/Street & Road (Multi-year)

Department Services: Public Works

Contact Public Works Director

Type Unassigned
Useful Life 15 years

Category Street Paving

Priority

Total Project Cost: \$950,437

Description

This project involves removing and repairing the failed paving areas, slurry seal and restoring striping and paving markings along 26 street segments: 2nd Avenue from Santa Fe to Lobos Street; 3rd Avenue from Junipero Avenue to Santa Fe Street; 3rd Avenue from Santa Rita Street to Guadalupe Street; 4th Avenue from Santa Fe Street to Santa Rita Street; 5th Avenue from Dolores Street to San Carlos Street; 6th Avenue from Mission Street to Torres Street; 6th Avenue from Monte Verde to Lincoln Street; 7th Avenue from San Carlos Street to Junipero Avenue; 7th Avenue from Guadalupe Street to Forest Street; 10th Avenue from Junipero Avenue to Torres Street; 11th Avenue from Junipero to East End; 13th Avenue from San Carlos Street to Junipero Avenue; Camino Del Monte from City Limits to 2nd Street; Del Mar from Ocean Avenue to Turn Around; Dolores Street from Vista to 2nd Avenue; Dolores Street from 4th Avenue to 5th Avenue; Dolores Street from Franciscan Way to City Limits; Escolle Way from Perry Newberry Way to Turn Around; Junipero Avenue from Ocean Avenue to 8th Avenue; Lasuen Drive from Rio Road to City Limit; Lincoln Street from 5th Avenue to Ocean Avenue; Lobos Street from 2nd Avenue to 4th Avenue; Mission Street from 3rd Avenue to 4th Avenue; Ocean Avenue from Del Mar to San Antonio Avenue; Santa Lucia Avenue from Camino Real to Dolores Street; and Torres Street from City Limits to 2nd Avenue. In addition, remove and repair failed pavement areas, mill where required, pave a 2-inch thick asphalt overlay, and restore striping and pavement markings along the following 8 street segments: 1st Avenue from Carpenter Street to Lobos Street; 8th Avenue from Casanova Street to Monte Verde Street; 8th Avenue from San Carlos to Junipero Avenue; Camino Del Monte from 3rd Avenue to Junipero Avenue; Forest Road from Mountain View to 7th Avenue; Junipero Avenue from 8th Avenue to 10th Avenue; Junipero Avenue from Camino Del Monte to 2nd Avenue; and Santa Fe Street from Ocean Avenue to 8th Avenue

Justification

This project involves patching, overlay and slurry seal of various streets identified within the Street Saver Pavement Management System based on street condition, as determined by its Pavement Condition Index (PCI). Approximately \$814,000 is needed annually for maintenance to maintain the current PCI of 63 for the overall street network.

Public Works has identified the proposed projects based on the Street Saver Pavement Management System. This system scientifically optimizes public funds by targeting overlays and slurry seals to roadway segments which are about to slip into rapid decline, rather than allocating dollars to an agency's most damaged pavement segments, which will ultimately require more costly, complete pavement section reconstructions.

Expenditures		FY 18	FY 19	FY 20	FY 21	FY 22	Total
Construction/Maintenanc	е	851,067					851,067
Engineering/Design		99,370					99,370
	Total	950,437					950,437
Funding Sources		FY 18	FY 19	FY 20	FY 21	FY 22	Total
Fair Share RSTIP		42,705					42,705
HUTA/Gas Tax		98,452					98,452
Measure D		570,000					570,000
Measure X		175,480					175,480
SB 1 RMRA		63,800					63,800
	Total	950,437		•			950,437

Budget Impact/Other

The project is funded by State Road Repair and Accountability Act funds (SB 1), including the Road Maintenance and Rehabilitation Account; State gas taxes, County Measure X transportation funds; the City's share of federal/state funding (RSTIP) and local dollars. With a 2 inch overlay, the useful life along aerials is estimated at 10 years and at 15-20 years along residential and collector streets. A slurry seal can extend the life of a residential street by 7-10 years.

FY 18 thru FY 22

City of Carmel-by-the-Sea, CA

POL-18-19-03

Project Name Police Bldg Renovation & Expansion-Construction

Department Services: Facilities

Contact

Type Unassigned

Useful Life

Category Unassigned

Priority

Total Project Cost: \$1,900,000 Description

This project involves several components. The southeast expansion of the building will allow the Police Department to house evidence processing and storage areas that meet health and storage requirements, which have been identified as deficient in two previous audits performed in 2011 and 2016. The renovation will also relocate the Emergency Operations Center (EOC) to a superior location in the southwest planter area. Furthermore, the renovation will allow the Department to upgrade the dispatch center with modern equipment to maximize efficiency and reduce injuries. The renovation will also encompass deferred maintenance, such as roof repairs, updated electrical, mechanical, and communications facilities, as well as upgraded features to meet Americans with Disabilities Act standards.

Justification

Project #

The Carmel Police Building is 50 years old. Over the years, a number of problems have arisen. This project will resolve a number of problems within the current facility.

Expenditures		FY 18	FY 19	FY 20	FY 21	FY 22	Total
Construction/Maintena	Construction/Maintenance						1,900,000
	Total	1,900,000					1,900,000
	'						
Funding Sources		FY 18	FY 19	FY 20	FY 21	FY 22	Total
Prior Year Surplus		1,900,000					1,900,000
	Total	1,900,000					1,900,000

Budget Impact/Other

The Fiscal Year 2017-2018 budget included \$250,000 for schematic and final design of the Police Renovation and Expansion project. The architect has completed the schematic design, which was approved by the City Council. Fiscal Year 2018-2019 funds will implement the Construction Phase of the project.

Council requested an additional \$400,000 be added to the budget to cover the following two items. First, long deferred maintenance items, such as the boiler, air compressor, electrical service panel, electrical wiring, Mansard roof shingles, and similar items will be added into the scope of work for the project. These items are estimated to be in the range of \$100,000. Second, the remaining \$300,000 is intended to remain as a cushion in case the construction bids come in higher than the architect's estimated cost. Any funding remaining from the \$300,000 will be re-allocated to another CIP project.

City of Carmel-by-the-Sea, CA

FY 18 thru FY 22

Department Services: Facilities

Contact

Type Unassigned

Useful Life

Category Unassigned

Priority

Project # PW 18-109-03

Project Name World War I Monument Restoration

Description

Total Project Cost: \$3,000

Funds for this project will supplement private donations to restore the World War I War Memorial Monument at the intersection of Ocean Avenue and San Carlos Street. The goal is to complete this project for the 100-year anniversary of the end of the war.

Justification

The World War I War Memorial is a prominent historical landmark for the City of Carmel. Over time, some tiles have chipped and cracked and restoration work is warranted.

Expenditures		FY 18	FY 19	FY 20	FY 21	FY 22	Total
Other		3,000					3,000
	Total	3,000					3,000
Funding Sources		FY 18	FY 19	FY 20	FY 21	FY 22	Total
Donations		0					0
Measure D		3,000					3,000
	Total	3,000					3,000

Budget Impact/Other

City funds are anticipated to leverage community support and donations.

FY 18 thru FY 22

Department Services: Facilities

City of Carmel-by-the-Sea, CA

Project # PW 18-19-01

Project Name Public Works Facility Maintenance Truck

Type Unassigned Useful Life

Contact

Total Project Cost: \$45,000

Category Unassigned
Priority

Description

Funds for this project will purchase a new utility bed truck to replace the 1994 F-250 truck. The truck will be primarily used by the Public Works Department's Facility Maintenance Division.

Justification

The 1994 F-250 is the oldest vehicle in the City's fleet and no longer serves the needs of the Public Works Department. Multiple system repairs have been done, but it is no longer cost effective to continue repairing and maintaining this old vehicle. Cost includes tool boxes, lumber rack, and fees.

Expenditures		FY 18	FY 19	FY 20	FY 21	FY 22	Total
Equip/Vehicles/Furnisl	hings	45,000					45,000
	Total	45,000					45,000
Funding Sources		FY 18	FY 19	FY 20	FY 21	FY 22	Total
Vehicle/Equipment		45,000					45,000
Replacement Fund							
	Total	45,000					45,000

Budget Impact/Other	

FY 18 thru FY 22

Department Services: Facilities

Contact

Type Unassigned

Useful Life

Category Unassigned

Priority

Total Project Cost: \$20,000

City of Carmel-by-the-Sea, CA

Project # PW 18-19-02

Project Name ADA Updates- Year 1 (Multi-Year)

Description

The ADA Updates-Year 1 Project will implement the most critical recommendations from the FY 2017/18 ADA Transition Plan. The ADA Transition Plan will provide a comprehensive inventory of barriers at all City-owned buildings, facilities, and parking areas, and propose solutions to barriers with preliminary cost estimates and implementation recommendations for retrofits for multiple future year Capital Improvement Program budgets.

Justification

In 2010, the United States Department of Justice issued a final rule in order to adopt enforceable accessibility standards under the Americans with Disabilities Act (ADA). These standards assure that state and local government services do not discriminate against individuals on the basis of disabilities. The ADA Transition Plan identifies areas in need of improvements to comply with ADA and mitigate the City's potential exposure to non-compliance. This project will be ongoing for many years, providing the City the opportunity to make "good faith" efforts to becoming a fully ADA-compliant community in the future.

Expenditures		FY 18	FY 19	FY 20	FY 21	FY 22	Total
Other		20,000					20,000
	Total	20,000					20,000
Funding Sources		FY 18	FY 19	FY 20	FY 21	FY 22	Total
Measure D		20,000					20,000
	Total	20,000					20,000

Budget Impact/Other

FY 18 thru FY 22

Department Services: Facilities

Contact

Type Unassigned

Useful Life

Category Unassigned

Priority

Total Project Cost: \$25,000

Project # SC 18-19-02

Project Name Sunset Center Boiler Design

City of Carmel-by-the-Sea, CA

Description

This project will fund the design phase of replacing two existing boilers that have exceeded their useful life but still currently service the heating needs of the entire Sunset Center complex. A subsequent project will be to fund construction and installation of new facilities based on the proposed design.

Justification

The existing boilers are highly inefficient and outdated. If they fail today, finding replacement parts would be challenging, if not impossible. If the current systems failed, operations (Bach offices, classes, performances, and staff offices) would be significantly interrupted.

Expenditures		FY 18	FY 19	FY 20	FY 21	FY 22	Total
Equip/Vehicles/Furnisl	nings	25,000					25,000
	Total	25,000					25,000
Funding Sources		FY 18	FY 19	FY 20	FY 21	FY 22	Total
Vehicle/Equipment		25,000					25,000
Replacement Fund							
	Total	25,000					25,000

Budget Impact/Other

The new boilers and related equipment will be much more energy efficient, reducing ongoing electricity costs.

FY 18 thru FY 22

City of Carmel-by-the-Sea, CA

Department Services: Facilities

Contact Public Works Director

Contact Public Works Director

Type Unassigned
Useful Life 15 years

Category Equipment: Miscellaneous

Priority

Total Project Cost: \$50,000

Project # SC-18-19-01

Project Name Sunset Center Stage Rigging

Description

Stage rigging is a critical piece of equipment located above the stage used for theatrical performances. Funds for this project will be used to: replace loft blocks, pulleys, and lift lines, adjust line sets, and re-level and re-balance sets for uniform load distribution.

Justification

These improvements will eliminate off-stage lift lines and blocks to reduce system friction and improve load distribution. The System Inspector identified these upgrades as "required service" to minimize wear and ensure safe operation within load capacities.

Expenditures		FY 18	FY 19	FY 20	FY 21	FY 22	Total
Equip/Vehicles/Furnisl	nings	50,000					50,000
	Total	50,000					50,000
Funding Sources		FY 18	FY 19	FY 20	FY 21	FY 22	Total
Measure D		50,000					50,000
	Total	50,000					50,000

Budget Impact/Other

Per agreement with Sunset Center, any remaining funds from this project will transfer to Ramp Lighting, Project # SC-18-19-02

FY 18 thru FY 22

City of Carmel-by-the-Sea, CA

Department Services: Facilities

Contact Public Works Director

Project # SC-18-19-02

Type Unassigned Useful Life 10 years

Project Name Sunset Center Ramp Lighting

Category Facilities
Priority

Description

Total Project Cost: \$10,000

This project involves the installation of lighting along the ramp that connects the upper lot walkway off the San Carlos driveway to the lower parking lot at the south side of the Sunset Center near the cottages. Currently, this ramp is in near total darkness at night.

Justification

The lack of lighting creates a safety issue. Temporary landscape lighting, powered by extension cords, is currently being used but is not a long-term solution.

Expenditures		FY 18	FY 19	FY 20	FY 21	FY 22	Total
Equip/Vehicles/Furnisl	nings	10,000					10,000
	Total	10,000					10,000
	'						
Funding Sources		FY 18	FY 19	FY 20	FY 21	FY 22	Total
Measure D		10,000					10,000
	Total	10,000					10,000

Budget Impact/Other

FY 18 thru FY 22

City of Carmel-by-the-Sea, CA

Department Srvs: Forest, Parks, & Beach

Contact Public Works Director

Type Maintenance
Useful Life 20 years

Category Beach
Priority

Total Project Cost: \$230,000

Project # FPB-1718-01

Project Name Scenic Pathway Renovation (Carryover)

Description

This project proposes to carry over unpsent Fiscal Year 2017-2018 funds from the Scenic Pathway Landscape Renovation and Shoreline Landscape Barriers projects into this newly-scoped, combined project. The revised project involves reconstructing portions of the Pathway, replacing barriers along the Pathway, in a revised, phased implementation plan.

Justification

The Scenic Pathway is over 25 years old. Many of the original plantings along the path are gone and have not been replaced, or the plants are suffering from irrigation infrastructure deficiencies and lack of personnel resources. The pathway surface has been worn down from heavy use and is in need of redefinition and resurfacing. This funding will focus on hardscape improvements.

Expenditures		FY 18	FY 19	FY 20	FY 21	FY 22	Total
Planning/Design/Perm	itting	30,000					30,000
Construction/Maintena	nce	200,000					200,000
	Total	230,000					230,000
	·						
Funding Sources		FY 18	FY 19	FY 20	FY 21	FY 22	Total
Measure D		230,000					230,000
	Total	230,000					230,000

Budget Impact/Other

Funding of \$15,000 is from the Erle Lagerholm Trust.

FY 18 thru FY 22

City of Carmel-by-the-Sea, CA

Project # FPB-1718-02

Project Name North Dunes Habitat Restoration (Multi-year)

Department Srvs: Forest, Parks, & Beach

Contact City Forester

Type Maintenance
Useful Life 5 years

Category Park Improvements

Priority

Total Project Cost: \$85,000

Description

This project is a continuation of a multi-year habitat restoration program of the North Dunes of Carmel Beach. Restoration activities under the approved Coastal Development Permit include: invasive plant and tree removal, fencing, sand stabilization, plant propagation, signage, protected species management and biological monitoring, reporting, and general maintenance.

Justification

The Del Mar Master Plan and the North Dunes and Del Mar Dunes Habitat Restoration Plan address management policies and practices related to the Dunes ensuring long-term management activities restore the natural dune ecology of Carmel Beach in a manner consistent with public safety; protecting and enhancing the fragile plants and fauna in the Dunes against disruption of habitat values; and identifying, protecting and managing Environmentally Sensitive Habitat Areas to ensure their long-term integrity and biological reproductivity of these habitats.

Expenditures		FY 18	FY 19	FY 20	FY 21	FY 22	Total
Construction/Maintena	ance	85,000					85,000
	Total	85,000					85,000
Funding Sources		FY 18	FY 19	FY 20	FY 21	FY 22	Total
Measure D		85,000					85,000
	Total	85,000					85,000

_					
Rn	da	at In	mar	>t/()	ther
Dи	ugu	~t 111	ıpav	$\iota\iota\iota$	uici

FY 18 thru FY 22

City of Carmel-by-the-Sea, CA

Department Srvs: Forest, Parks, & Beach

Contact Public Works Director

Type Maintenance
Useful Life 10 years

Category Beach
Priority

Total Project Cost: \$40,000

Project # FPB-1718-04

Project Name Beach Stairs Repairs (Multi-year)

Description

In 2015, an assessment of the 11 sets of beach stairways was completed by a structural engineering consultant. Many of the hardware, railings, and wood elements of the stairs along the waterfront are showing significant degradation due to salt exposure, oxidation, and age. Starting in early 2018, the Public Works Department has been using in-house staff to complete most of the repairs. This project is contuining from the prior fiscal year; however, the previous budget of \$140,000 has been reduced to \$40,000, reflecting a \$100,000 savings vesus hiring a construction contractor..

Justification

Replacement of the beach stairs is necessary to maintain safe public access to Carmel Beach. Continued degradation of the hardware and stair materials will lead to increased risk of failure of key components, which could potentially result in closure of beach access and/or injury.

Expenditures		FY 18	FY 19	FY 20	FY 21	FY 22	Total
Construction/Maintena	nce	40,000					40,000
	Total	40,000					40,000
Funding Sources		FY 18	FY 19	FY 20	FY 21	FY 22	Total
Measure D		40,000					40,000
	Total	40,000					40,000

Budget Impact/Other

While budgeted at \$140,000 for Fiscal Year 2017-2018, many repairs have been and will continue to be made in-house for minor costs. The disadvantage to this cost-savings approach is that it will take City staff a longer period of time versus hiring a construction contractor who could focus on the project full time.

FY 18 thru FY 22

City of Carmel-by-the-Sea, CA

Project # FPB-1718-05

Project Name MTNP Improvements (Multi-year)

Department Srvs: Forest, Parks, & Beach

Contact City Forester

Type Maintenance

Useful Life n/a

Category Park: Mission Trail

Priority

Total Project Cost: \$100,000

Description

Funds for this project will provide for ongoing environmental enhancements and maintenance needs in the Mission Trail Nature Preserve. For FY 2018-2019, the focus of these funds will be for removal of dead, invasive, or diseased trees (such as Eucalyptus and Acacias), including stumps. Some of these funds may be used on various other improvements including: new split-rail fencing, drainage improvements, signage upgrades, removal of invasive species such as English ivy, Cape ivy and other non-native trees and shrubs. The City has a five-year Coastal Development Permit which was approved in spring 2016. The City is also collaborating with the Friends of Mission Trail Nature Preserve on all infrastructure improvements within the Preserve.

Justification

This project supports the Mission Trail Nature Preserve Master Plan.

Expenditures		FY 18	FY 19	FY 20	FY 21	FY 22	Total
Construction/Maintena	ance	100,000					100,000
	Total	100,000					100,000
Funding Sources		FY 18	FY 19	FY 20	FY 21	FY 22	Total
Measure D		75,000					75,000
MPRPD Grant		25,000					25,000
	Total	100,000					100,000

Budget Impact/Other

Measure D is funding the ongoing work related to tree removal. In addition, the City received a \$25,000 grant from the Monterey Peninsula Regional Park District for the replacement of 4 MTNP entry signs, new trail signs, replacement of deteriorated wooden fences with new split rail barriers, and other measures to promote habitat protection and prevent soil erosion. The grant expires on December 31, 2018. As the grant is based upon actual costs incurred, this project includes \$25,000 of General Fund monies to pay for grant-eligible expenses until the City is reimbursed for the grant activities.

FY 18 thru FY 22

City of Carmel-by-the-Sea, CA

Project # FPB-1718-07

Project Name Tree Planting Initiative/Urban Forest Restoration

Department Srvs: Forest, Parks, & Beach
Contact

Type Unassigned

Useful Life

Category Unassigned

Priority

Description Total Project Cost: \$27,003

The Forest and Beach Commission recommends the establishment of a task force, including community members, to develop a long-term tree planting, care, and forest enhancement program to ensure the sustainability of Carmel's urban forest. Funding will come from the Urban Forest Restoration Deposit Account and be used to support community surveys, purchasing trees, tree planting, tree watering, and other items related to development and implementation of a comprehensive forest sustainability plan.

Justification

Over the past few decades, Carmel's annual tree inventory has documented the loss of trees in the urban forest. The introduction of pitch canker disease into California in the 1990's and the most recent drought has further exasperated the loss of trees, particularly upper canopy trees such as Monterey pines. To successfully sustain Carmel's urban forest into the future, there needs to be a commitment and dedication of resources along with "buy-in" from the community. The Forest and Beach Commission has discussed tree planting efforts during their meetings and have asked for this tree planting initiative using Urban Forest Restoration funds (included in the General Fund).

Expenditures	FY 18	FY 19	FY 20	FY 21	FY 22	Total
Installation	27,003					27,003
Tota	27,003					27,003
Funding Sources	FY 18	FY 19	FY 20	FY 21	FY 22	Total
Measure D	2,000					2,000
Urban Forest Restoration	25,003					25,003
Tota	27,003					27,003

Budget Impact/Other	

DEBT SERVICE

Description

Debt service (Fund 401) includes payments for the Next Generation Radio Project, the Sunset Center, and Pension Obligation bonds. These payments totals \$1,237,980 as illustrated in Table 1, *FY 2018-2019 Debt Service*, below.

Countywide Radio Project: On April 7, 2009, City Council authorized the City's participation in the Countywide Monterey County Next Generation Radio project (NGEN), including a pro-rate share of infrastructure costs and debt financing. The purpose of the project was to enhance communication among public safety agencies. The Certificate of Participation (COP) was issued for \$381,440 and matures on June 30, 2027.

2010 Refunding Lease Revenue Bonds: On September 10, 2010, City Council approved the issuance and sale of COP to finance improvements at the Sunset Center (the Sunset Theater Project), including the refinancing of the City's lease payment obligation related to the preliminary financing of the Sunset Center. The COP was issued for \$7,575,000 and matures on November 1, 2031.

2012 Taxable Pension Obligation Bonds: In 2003, the City's pension plans were pooled with other small cities and agencies and the California Public Employees Retirement System (CalPERS) estimated the pension liabilities of the City's two pension plans exceeded assets by about \$6 million. CalPERS sought to realign assets with liabilities and created what was known as the "side fund." On July 3, 2012, the City Council authorized the issuance of pension obligation bonds to refinance the City's outstanding side fund obligations to CalPERS, and subsequently, on November 15, 2012, authorized the sale of the COP. The COP was issued for \$6.28 million and matures on June 1, 2023.

Table 1: City Debt Service Payments for Fiscal Year 2018-2019

Bond	Admin Fee	Principal	Interest	Total Payment
NGEN Radio		20,770	8,000	\$28,770
Sunset Center	2,015	315,000	190,375	507,390
Pension Obligation	1,200	615,000	85,620	701,820
Total	3,215	950,770	283,995	1,237,980

APPROPRIATIONS LIMIT

APPROPRIATIONS LIMITATION COMPLIANCE CALCULATION FOR FISCAL YEAR 2018-2019 ADOPTED BUDGET												
FY 2018-19 Per		3.67%										
					Factor A		1.0367					
FY 2018-19 Popu		0.27%										
					Factor B		1.0027					
Total Adjustment Factor Factor Factor B							1.0395					
FY 2017-18 Adopted Appropriations Limit							31,098,990					
				Multiplied by	Adjustment Factor		1.0395					
FY 2018-19 Adopted Appropriation Limit							32,327,401					
Net Adopted FY 2018-19 Appropriations Subject to Limit							19,236,560					
Amount Under t	\$	13,090,841										

	Per Capita		Total				
	Income	Population	Adjustment	Αp	propriations	Appropriations	Amount Under
Fiscal Year	Factor	Factor	Factor		Limit	Subject to Limit	the Limit
2018-2019	1.0367	1.0027	1.0395	\$	32,327,401	\$ 19,236,560	\$ 13,090,841
2017-18	1.0369	1.0100	1.0473	\$	31,098,990	\$ 18,540,044	\$ 12,558,946
2016-17	1.0537	1.0090	1.0632		29,694,443	18,352,754	11,341,689
2015-16	1.0382	1.0000	1.0382		27,929,311	16,676,775	11,252,536
2014-15	0.9977	1.0000	0.9977		26,901,667	16,651,431	10,250,236
2013-14	1.0059	1.0512	1.0574		26,963,684	14,624,618	12,339,066
2012-13	1.0377	1.0070	1.0450		25,499,984	12,356,091	13,143,893
2011-12	1.0251	1.0059	1.0311		24,401,899	11,152,661	13,249,238
2010-11	0.9746	1.0137	0.9880		23,665,890	10,721,568	12,944,322
2009-10	1.0062	1.0145	1.0208		23,953,330	10,542,099	13,411,231
2008-09	1.0429	1.0156	1.0592		23,465,253	11,282,220	12,183,033
2007-08	1.0442	1.0067	1.0512		22,153,751	11,105,200	11,048,551



FINANCIAL POLICIES

FINANCIAL AND BUDGET POLICIES

BUDGET POLICIES AND PROCEDURES

The budget process for the City of Carmel-by-the-Sea involves the citizens, City Council, and staff. Each person plays a critical role in the development of the budget for the upcoming year. The annual budget and operating plan balances the public service demands of the community with the fiscal resources of the City. It is intended to achieve the goals and objectives established by the City Council.

The goal of the City Administrator is to present a balanced budget to the City Council for review and adoption. A balanced budget is a budget in which sources meet or exceed uses. Available funding sources shall be at least equal to recommended appropriations. As a general rule, the year-end undesignated General Fund balance should not be used to fund ongoing operations.

As set in the Carmel Municipal Code prior to the beginning of each fiscal year, the City Council shall adopt a budget for expenditures and anticipated revenues. On or before February 15th of each year, the City Administrator will present to the City Council a proposed budget schedule. The City Administrator prepares and submits to the City Council a proposed operating and capital budget for the forthcoming fiscal year. The City Council shall adopt the budget by July 1st.

The City Administrator shall have the right to approve the transfer of appropriations within a departmental budget; however, no additional positions shall be created without the authorization of the City Council. All transfers of appropriations between departments or in regards to capital items or projects shall be approved by the City Council. The City Administrator shall be charged with the responsibility of controlling the expenditures for all departments in accordance with the approved budget. A report on current year revenues, expenditures and fund balances shall be maintained.

The accounts of the City are organized on the basis of funds. A fund is an independent fiscal and accounting entity with a self-balanced set of accounts. The minimum number of funds is maintained consistent with legal and managerial requirements. Annually appropriated budgets are legally adopted on a budgetary basis for the governmental fund types (General Fund, Special Revenue Fund, Debt Service Fund, and Capital Projects Fund) and are controlled on a fund and departmental level. These funds are used to account for most of the City's general government activities. Governmental fund types use the flow of current financial resources measurement focus and the modified-accrual basis of accounting and budgeting. Expenditures are recognized as encumbrances when a commitment is made. Unencumbered appropriations lapse at year-end.

FINANCIAL POLICIES

The City of Carmel-by-the-Sea has strong financial policies that provide City Council direction to allow staff to provide sound fiscal planning and continued management of fiscal integrity. The financial policies are divided into five categories: Capital Budget Policies, Operating Management, Fund Balance Policy, Debt Policies, and Investment Policies. The City has financial policies that are adopted by the City Council with review every two years during the budget development process. The financial policies help ensure that the City maintains a healthy financial foundation into the future.

The goal of these policies is to promote:

- An extended financial planning horizon to increase awareness of future potential challenges and opportunities
- Setting aside reserves for contingencies, replacement of capital equipment, and other similar needs
- Maintaining the effective buying power of fees and charges and increasing cost recovery where directed to do so
- Accountability for meeting standards for financial management and efficiency in providing services
- Planning for the capital needs of the City
- Maintaining manageable levels of debt while furthering quality bond ratings
- Communication to residents and customers on how the community goals are being addressed

CAPITAL BUDGET POLICIES

The City develops an annual five-year plan for capital improvements; it includes project design, development, implementation, and operating and maintenance costs. Each project in the Capital Improvement Plan (CIP) shows the estimated capital and on-going maintenance costs, known and potential funding sources and a design/development schedule. As used in the CIP, projects include land acquisition, buildings and facilities construction; these projects do not have a cost threshold. A capital outlay (fixed asset) purchase is any single item or piece of equipment that costs more than \$10,000 and has an expected useful life exceeding one year. The development of the Capital Improvement Plan is coordinated with the development of the operating budget. The CIP is a planning document; the City Council appropriates funding for capital projects in the annual operating budget. Costs for professional services needed to implement the CIP are to be included in the appropriate year's operating budget.

Annual operating budgets should provide adequate funds for maintenance of the City's buildings and maintenance and replacement of the City's capital equipment. The City will make all capital improvements in accordance with an adopted and funded capital improvement program. Prior to ratification of the capital budget for the forthcoming year by the City Council,

the Planning Commission shall review the capital improvement plan and shall advise the City Council as to its recommendations regarding the proposed capital projects in accordance with the Government Code.

Capital (Policy No. C94-01)

Capital expenditures shall be effectively planned and controlled.

Guidelines:

- 1. The level of capital improvement expenditures, excluding road maintenance program expenditures and lease payments, is established at three and one-half percent (3.5%) of total revenues.
- 2. Funding for the road maintenance program should improve the pavement condition index.
- 3. The City shall maintain a Five-Year Capital Improvement Program (CIP), which shall be updated at least annually as part of the budget review process.
- 4. The City shall annually establish a phasing calendar for capital improvement expenditures.
- 5. At least ten percent (10%) of the unrestricted funds designated for capital project expenditures shall be set aside for unanticipated expenditures.
- 6. The City shall conduct periodic reviews of property and facilities to determine the appropriate use and disposition of said property and facilities.
- 7. The City shall consider the ongoing impact of operations and maintenance expenses before undertaking any capital improvement expenditure.
- 8. The City shall maintain a capital reserve policy as described in the Reserve Policy.
- 9. Public participation in the Capital Improvement Program is a priority concern for the City.
- 10. All projects included in the Capital Improvement Plan shall be consistent with the City's General Plan.
- 11. Capital projects that are not encumbered or completed during the fiscal year are required to be rebudgeted to the next fiscal year and subsequently approved by the City Council. All rebudgeted capital projects should be so noted in the proposed budget.

OPERATING MANAGEMENT (Policy No. C94-01)

Operating revenues shall exceed operating expenditures.

Guidelines:

- 1. The annual operating budget shall contain a current surplus (or "revenue buffer") of at least five percent (5%) of projected expenditures.
- 2. A balanced budget is a budget in which total funding sources meet or exceed uses.
- 3. An appropriated City Discretionary Account of at least one-half of one percent (0.5%) of total projected General Fund expenditures shall be maintained.
- 4. Ongoing expenses shall not be funded with one-time revenues.
- 5. The City shall establish internal service funds for the repair, operation, and replacement of rolling stock and data processing equipment.
- 6. The level of capital outlay expenditures is established at three percent (3%) of total revenues.
- 7. The City shall annually establish a phasing calendar for capital outlay expenditures.

- 8. The City shall develop a five-year forecast of operating revenue and expenditures.
- 9. The City shall establish salary adjustments in conjunction with the budget process.
- 10. The City shall review the relationship between fees/charges and the cost of providing services at least every three years.
- 11. The City's fees and charges for services shall be adjusted annually, based upon the San Francisco-Oakland Consumer Price Index.
- 12. The City will seek to comply with suggested criteria of the Government Finance Officer's Association in producing a budget document that meets the Distinguished Budget Presentation criteria.

FUND BALANCE POLICY

The Fund Balance Policy is designed to develop standards for setting reserve levels for various, significant City funds. Adequate fund balance and reserve levels are a necessary component of the City's overall financial management strategy and a key factor in external agencies' measurement of the City's financial strength. The City shall maintain reserves at a prudent level, and shall use reserves appropriately with a focus on contributing to the reserves in good times and drawing on the reserves in times of difficult budget periods to maintain a consistent level of service and quality operations. Use of reserves are to supplement the annual budget.

Guidelines:

- 1. General Fund and Hostelry Fund reserves shall be maintained at no less than ten percent (10%) of their annual projected revenues.
- 2. The City shall maintain prudent reserves for identified liabilities
 - a. A Vehicle Replacement reserve will be maintained sufficient to replace vehicles and heavy equipment at the end of their useful lives, with the target being 10% of the total City fleet replacement value.
 - b. Technology equipment replacement reserves will be maintained sufficient to repair covered equipment and for replacement at the end of its useful life.
- 3. The City will maintain a long-term budget stability reserve consisting of any unassigned General Fund balance. When available, the year-end General Fund operating surplus will be dedicated to the long-term budget stability reserve.
- 4. A general capital reserve fund will be maintained with a targeted balance of 20% of the estimated total five-year capital improvement plan project expenditure. Net proceeds from the sale of City owned property will be dedicated to the general capital reserve. Funds in the general capital reserve will be allocated through the budget process for capital projects.
- 5. Reserves shall be used only for established purposes.
- 6. Depleted reserves shall be restored as soon as possible.
- 7. A minimum level for each of the reserve funds shall be established (see chart below).
- 8. The City shall maintain reserves required by law, ordinance and/or bond covenants.

DEBT POLICIES

The City considers the use of debt financing for one-time capital improvements that benefit the residents of Carmel-by-the-Sea when the term of the financing is no longer than the project life, and when specific resources are found to be sufficient to provide for the debt. Use of long-

term debt is limited to capital projects or special projects or obligations that cannot be financed from current revenues. The City has traditionally kept annual debt service payments to less than 5% of the budget.

Use of Long-Term Debt Policy

The City recognizes that it may need to enter into long-term financial obligations to meet the demands of providing a high quality level of government services to our community. The following long-term debt policy sets the considerations for issuing debt and provides guidance in the timing and structuring of long-term debt commitments by the City.

General Practices:

- 1. The City will strive to maintain good relations with credit rating agencies, investors of the City's long-term financial obligations and those in the financial community that participate in the City's financings and demonstrate City officials are following a prescribed financial plan. The City also will strive to maintain and, if possible, improve its current AA+ bond rating in order to minimize borrowing costs and preserve access to credit. The City will follow a policy of full disclosure by communicating with bond rating agencies to inform them of the City's financial condition.
- 2. Bond issue proposals are to be accompanied by an analysis defining how the new issue, combined with current debt, impacts the City's debt capacity and conformance with City debt policies. Such analysis shall include identification of the funding source, an assessment of the ability to repay the obligation, the impact on the current budget, commitments to future budgets, maintenance and operational impact of the facility or asset and the impact on the City's credit rating, if any.
- 3. City Council must review such analysis, including existing debt level, ability to pay debt service, impact on City services, and make a finding that use of debt is appropriate.
- 4. Debt service costs (COP, Lease Purchase Agreements and other contractual debt that are backed by General Fund Operating Revenues) are not to exceed 25% of the City's General Fund operating revenues.
- 5. The City recognizes that it is of the utmost importance that elected and appointed City officials, and all others associated with the issuance of City debt, not only avoid the reality of a conflict of interest, but the appearance thereof as well. City officials must conduct themselves in a fashion consistent with the best interests of the City and taxpayers.
- 6. Bonds will be sold on a competitive basis unless it is in the best interest of the City to conduct a negotiated sale. Competitive sales will be the preferred method. Negotiated sales may occur when selling bonds for a defeasance of existing debt, for current or advanced refunding of debt, or for other appropriate reasons.

The City will consider the issuance of long-term obligations under the following conditions:

- 1. The City will use debt financing for one-time capital improvement projects and specific nonrecurring equipment purchases or refunding of existing liabilities, and only under the following circumstances:
 - a. When the project is included in the City's adopted five-year capital improvement program (CIP) and is in conformance with the City's adopted General Plan.

- b. When the project is not included in the City's adopted five-year capital improvement program (CIP), but the project is an emerging critical need whose timing was not anticipated in the five-year capital improvement program, or it is a project mandated by State or Federal requirements.
- c. When the project's useful life, or the projected service life of the equipment, will be equal to or exceed the term of the financing.
- d. When there are designated General Fund revenues sufficient to service the debt, whether from project revenues, other specified and/or reserved resources, or infrastructure cost-sharing revenues.
- e. Debt financing (other than tax and revenue anticipation notes) is not considered appropriate for any recurring purpose such as current operating and maintenance expenditures.
- 2. The City will follow all State and Federal regulations and requirements related to bonds and debt financing instruments regarding bond provisions, issuance, taxation and disclosure.
- 3. Costs incurred by the City, such as bond counsel and financial advisor fees, printing, underwriter's discount, and project design and construction costs, will be charged to the bond issue to the extent allowable by law.
- 4. The City will monitor compliance with bond covenants and adhere to federal arbitrage and disclosure regulations.
- The City shall continually review outstanding obligations for opportunities to achieve debt service savings through refunding and shall pursue refinancing when economically feasible and advantageous.

Debt Limit

The City will keep outstanding debt within the limits prescribed by State of California statutes and at levels consistent with credit objectives. California Government Code provides that "a city may incur indebtedness for any municipal improvement requiring an expenditure greater than the amount allowed for it by the annual tax levy" (43602). A "city shall not incur an indebtedness for public improvements which exceeds in the aggregate 15 percent of the assessed value of all real and personal property of the city. Within the meaning of this section "indebtedness" means bonded indebtedness of the city payable from the proceeds of taxes levied upon taxable property in the city" (43605). The limit is relative to the principal amount of bonds sold and delivered (43606). The City of Carmel-by-the-Sea, Policy No C94-01 establishes "the City's debt shall not exceed predetermined levels." The guideline in that policy is that "the City's debt service level shall not exceed eight and one-fourth percent (8.25%) of total expenditures.

INVESTMENT POLICIES

This is a time to be particularly cautious. Municipal moneys not required for immediate expenditure will be invested. The City will maintain adequate cash availability and yield on invested idle funds while insuring that invested moneys are protected. The Carmel Municipal Code requires the City Administrator to prepare investment policies and guidelines for adoption by the City Council. The adopted investment policy follows.

INVESTMENT POLICY AND GUIDELINES

Policy

In accordance with the Municipal Code of the City of Carmel-by-the-Sea and under authority granted by the City Council, the City Treasurer is responsible for investing the unexpended cash in the City Treasury.

The investment of the City of Carmel-by-the-Sea funds is directed to the goals of safety, liquidity and yield, in that order. The authority governing investments for municipal government is set forth in the California Government Code, Sections 53601 through 53659.

The primary objective of the investment policy of the City of Carmel-by-the-Sea is SAFETY OF PRINCIPAL. Investments shall be placed in those securities as outlined by type and maturity sector in this document. Effective cash flow management and resulting cash investment practices are recognized as essential to good fiscal management and control. The City's portfolio shall be designed and managed in a manner responsive to the public trust and consistent with state and local law. Portfolio management requires continual analysis, and as a result the balance between the various investments and maturities may change in order to give the City of Carmel-by-the-Sea the optimum combination of necessary liquidity and optimal yield based on cash flow projections.

Scope

The investment policy applies to all financial assets of the City of Carmel-by-the-Sea as accounted for in the Annual Financial Report. Policy statements outlined in this document focus on the City of Carmel-by-the-Sea's pooled funds, but will also apply to all funds under the City Treasurer's control unless specifically exempted by statute or ordinance.

Prudence

The standard to be used by investment officials shall be that of a "prudent person" and shall be applied in the context of managing all aspects of the overall portfolio. Investments shall be made with judgment and care, under circumstances then prevailing, which persons of prudence, direction and intelligence exercise in the management of their own affairs, not for speculation, but for investment, considering the probable safety of their capital as well as the probable income to be derived.

It is the City's full intent, at the time of purchase, to hold all investments until maturity to insure the return of all invested principal dollars.

Safety

Safety of principal is the foremost objective of the City. Each investment transaction shall seek to ensure that capital losses are avoided, whether from securities default, broker-dealer default, or from erosion of the market value.

Liquidity

Historical cash flow trends are compared to current cash flow requirements on an ongoing basis in an effort to ensure that the City's investment portfolio will remain sufficiently liquid to enable the City to meet all reasonably anticipated operating requirements.

Yield

The investment portfolio should be designed to attain a market average rate of return through budgetary and economic cycles, consistent with the risk limitations, prudent investment principles and cash flow characteristics identified within the financial statements.

Performance Evaluation

Investment performance is continually monitored and evaluated by the City Treasurer. Investment performance statistics and activity reports are generated on a monthly basis for presentation to the City Administrator and City Council.

Delegation of Authority

For short-term investments, the Administrative Services Director has authority to make transfers to and from the City's Local Agency Investment Funds (LAIF) account in order to maximize interest earned and meet cash flow requirements. The transfers are made to and from the City's general checking account to the LAIF account, with a minimum balance maintained in the general checking account to meet daily cash requirements.

The City Treasurer is responsible for investment of all unexpended City funds as per California Government Code section 41000 et seq. The City Treasurer makes long-term investments after review and approval by the Administrative Services Director and the City Administrator.

Ethics and Conflict of Interest

Officers and employees involved in the investment process shall refrain from personal business activity that conflicts with the proper execution of the investment program, or impairs their ability to make impartial investment decisions. Additionally, the City Treasurer and the members of the investment committee are required to annually file applicable financial disclosures as required by the Fair Political Practices Commission (FPPC).

Safekeeping of Securities

To protect against fraud, embezzlement, or losses caused by a collapse of an individual securities dealer, all securities owned by the City shall be held in safekeeping by a third party bank trust department, acting as an agent of the City under the terms of a custody agreement or PSA agreement (repurchase agreement collateral). The third party bank trust department must have safe keeping as a professional business line with expertise in this particular service area. All trades executed by a dealer will settle Delivery vs. Payment (DVP) through the City's safekeeping agent. Securities held in custody for the City shall be independently audited on an annual basis to verify investment holdings. All exceptions to this safekeeping policy must be approved by the City Treasurer in written form and included in quarterly reporting to the City Council.

Internal Control

Separation of functions between the City Treasurer's Office and the Administrative Services Department would be an ideal situation. Time and necessity, however, dictate a different approach. Due to the lack of personnel dedicated to the investment function alone, a proper balance must be maintained between Treasury activities and Administrative Services Department functions. The City Treasurer will make the appropriate arrangements to buy and sell securities that are deemed permissible by the Laws of the State of California as time permits. The Administrative Services Director and/or City Administrator will have the power as granted under the section titled Delegation of Authority in the absence of the City Treasurer. The City Administrator will have the authority to enter into agreements on securities so long as written policies set by the City Treasurer and State Legislature are followed.

The investment portfolio and all related transactions are reviewed and balanced to appropriate general ledger accounts by the Administrative Services Director on a monthly basis. An independent analysis by an external auditor shall be conducted annually to review internal control, account activity, and compliance with government policies and procedures.

Reporting

The City Treasurer shall review and render monthly reports to the City Administrator and the City Council, which shall include the face amount of the cash investment, the classification of the investment, the name of the institution or entity, the rate of interest, the maturity date, and the current value and accrued interest to date due for all securities.

Qualified Broker/Dealers

The City shall transact business only with banks and broker/dealers that are properly licensed and in good standing. The Administrative Services Director and the City Treasurer shall investigate dealers who wish to do business with the City to determine if they are adequately capitalized and if they market securities appropriate to the City's needs.

The City Treasurer shall annually send a copy of the current investment policy to all broker/dealers approved to do business with the City. Confirmation of receipt of the City's policy by the broker/dealer shall be considered evidence that the broker/dealer understands the City's investment policies and intends to sell the City only appropriate investments authorized by this investment policy.

Collateral Requirements

Collateral is required for investments in certificates of deposit. In order to reduce market risk, the collateral level will be at least 110% of market value of principal and accrued interest.

In order to conform with the provisions of the Federal Bankruptcy Code that provide for liquidation of securities held as collateral, the only securities acceptable as collateral shall be certificates of deposit, commercial paper, eligible banker's acceptances, medium term notes or securities that are the direct obligations of, or are fully guaranteed as to principal and interest by, the United States or any agency of the United States.

Authorized Investments

Investment of City funds is governed by the California Government Code Sections 53600 et seq. Within the context of the limitations, the following investments are authorized as further limited herein:

- 1) United States Treasury Bills, Bonds, and Notes or those for which the full faith and credit of the United States are pledged for payment of principal and interest. There is no percentage limitation of the portfolio that can be invested in this category, although a five-year maturity limitation is applicable but current market conditions and interest rate projections may call for shorter terms.
- 2) Local Agency Investment Fund (LAIF), which is a State of California managed investment pool, may be used up to the maximum permitted by the California State Law. LAIF is a demand account so no maturity limitation is required.

Investments detailed in items 3) are further restricted to percentage of the cost value of the portfolio in any one-issuer name to a maximum percentage of 15%. The total value invested in any one issuer shall not exceed 5% of the issuer's net worth. Again, a five-year maximum maturity is applicable unless further restricted by current policy. Market conditions should be evaluated as an important consideration and may indicate a shorter maturity.

3) Negotiable certificates of deposit issued by nationally or state chartered bank or state or federal savings institutions. Negotiable certificates of deposit shall be rated in a category of "A" or its equivalent or better by two Nationally Recognized Statistical Rating Organizations. Purchases of negotiable certificates of deposit may not exceed 30% of the total portfolio. A maturity limitation of up to five years is applicable after considered evaluation of the financial markets. Ineligible investments are those that are not described herein, including, but not limited to, common stocks and long term (over five years maturity) notes, bonds, and time deposits, unless specifically allowed both by state law and City Council approval. It is noted that special circumstances may arise where these methods of investment may become necessary. When this becomes necessary, the City Council will be asked to take the appropriate action to ratify the means of investment necessary, provided that it is allowable by California Code.

Legislative Changes

Any State of California legislative actions that further restrict allowable maturities, investment type, or percentage allocations will supersede any of the material presented herein. In this case, the applicable law will become part and parcel of this investment policy.

Interest Earnings

All moneys earned and collected from investments authorized in this policy shall be allocated monthly to the General Fund and various special funds of the City that legally require interest proration or when City Council action dictates such proration. This distribution will be based on the cash balance in the fund as a percentage of the entire pooled portfolio.

Policy Review

The City of Carmel-by-the-Sea's investment policy shall be approved by resolution of the City Council. This investment policy shall be reviewed at least annually to ensure its consistency with the overall objectives of preservation of principal, liquidity and yield, and its relevance to current law and financial and economic trends. Any amendments to the policy, other than State and Federal laws that automatically supersede the relevant sections shall be forwarded to the City Council for approval by resolution.



